

## Catalyst Reporting System Overview



**Presentation to: Chronic Disease University** 

**Presented by: Kia Powell-Threets** 

Date: December 3, 2015

We Protect Lives.



## CATALYST REPORTING SYSTEM OVERVIEW

- Structure of the System
- Accessing Catalyst
- Snapshot of Progress/Activity Reporting
- Report Generation

#### **CATALYST STRUCTURE**

- Cloud-based technology
- Designed to enhance management and collaboration
- Consists of 3 modules

#### **Planning & Evaluation Module**

- Logic Model
- Action Plan
- Evaluation Plan
- Strategic Plan
- Progress Report

#### **Management Module**

- Reports
- Contract Management
- Vendor Management
- Policy Monitoring

#### **Database Module**

- Breast and Cervical Cancer
- Colorectal Database
- WISEWOMAN Database
- Payments
- Data Export

We Protect Lives.

## **Evaluation Capacity**





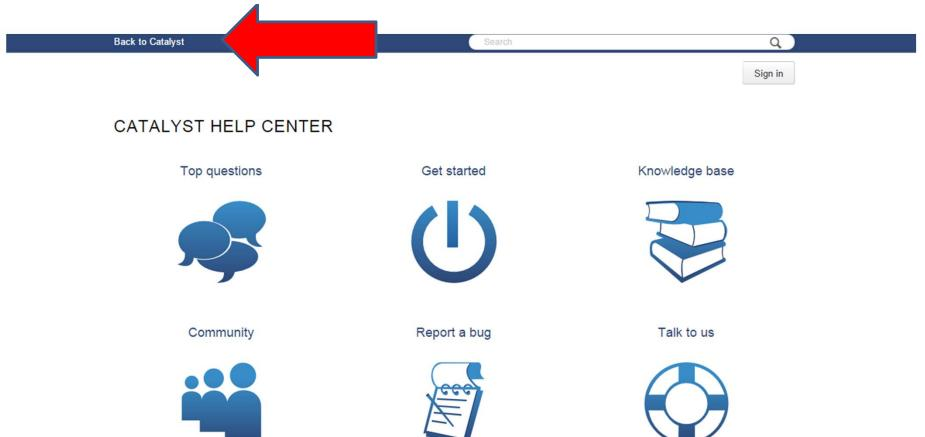




 Log into Catalyst: <u>www.catalystserver.com</u> using the username and password given to you by Chronic Disease Prevention (CDP) staff



## **Accessing Catalyst**





 Log into Catalyst: <u>www.catalystserver.com</u> using the username and password given to you by Chronic Disease Prevention (CDP) staff



## **Accessing Catalyst**





External Grantee User Account

2

#### Wedome To Catalyst

You are the new Catalyst home page. This page will serve as the landing page even, and will contain information relevant to you. We recently made several me to the Catalyst layout and navigation and wanted to use this space to give to the changes.

The blue bar across the top of this page is resemble place you will go to navigate between the various of Catalyst and to perform common functions.

To get started, click on the blue hexagon above as shown below.



Clicking on this hexagon will display a menu which lists all of the components of Catalyst. The components to which you have access are represented with a colored hexagon. As an example, the hexagon for the Action Plan component is shown below. Clicking on any of the colored hexagons will take you to the corresponding component.



The remaining components are represented with a disabled blue hexagon. As an example, the disabled hexagon for the Action Plan component is shown below.



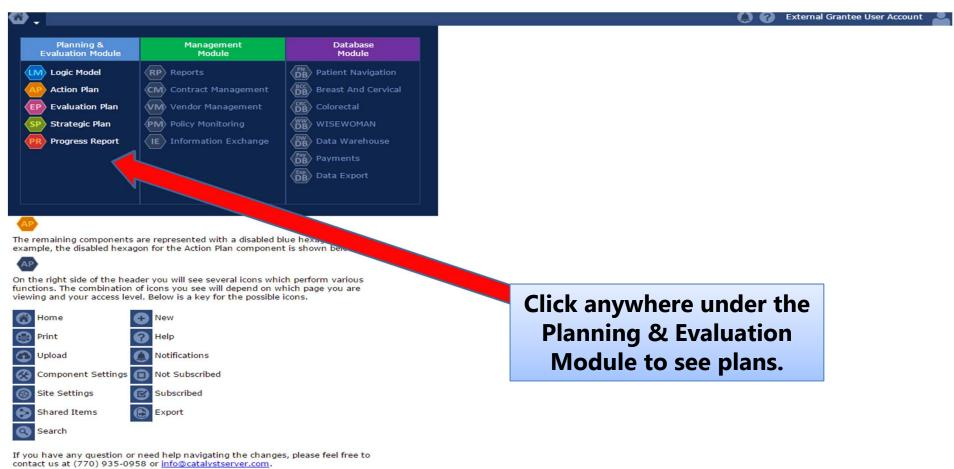
On the right side of the header you will see several icons which perform various functions. The combination of icons you see will depend on which page you are viewing and your access level. Below is a key for the possible icons.

0	Home	•	New
	Print	0	Help
0	Upload	0	Notifications
<b>3</b>	Component Settings	•	Not Subscribed
0	Site Settings	0	Subscribed
0	Shared Items	₿	Export
0	Search		

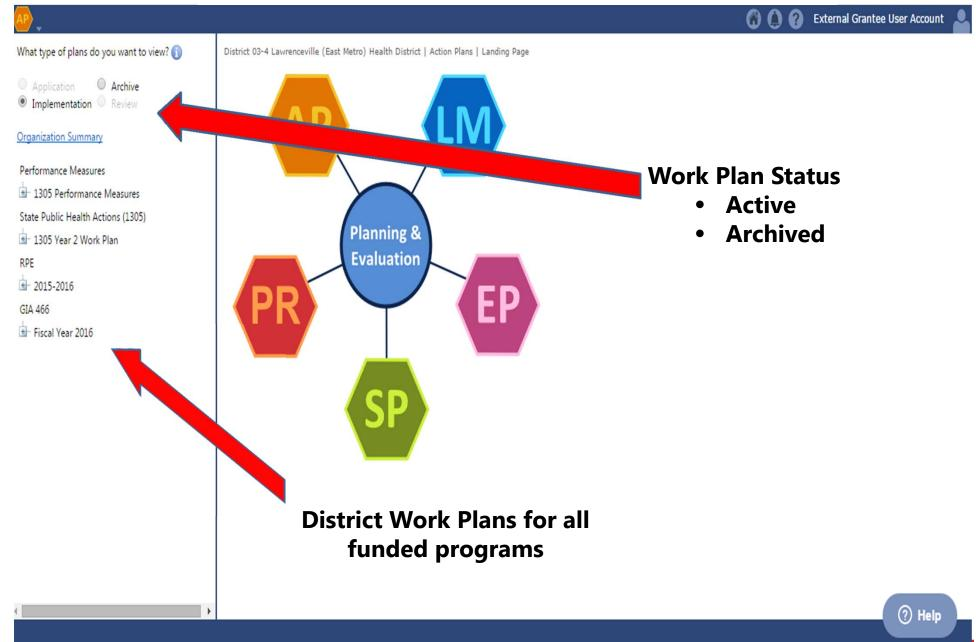
If you have any question or need help navigating the changes, please feel free to contact us at (770) 935-0958 or <a href="mailto:info@catalystserver.com">info@catalystserver.com</a>.

Click on the home icon to display the Catalyst menu.

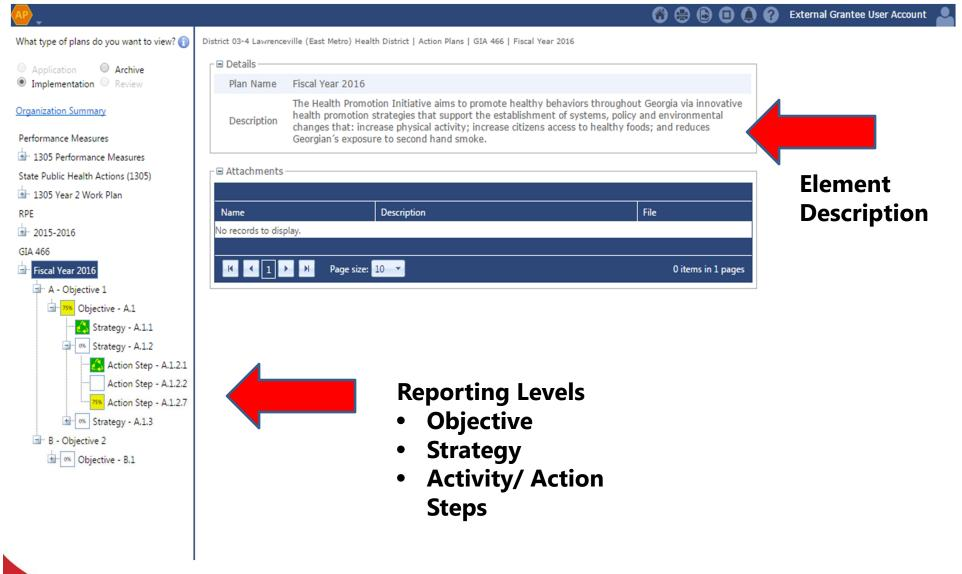
## **Accessing Catalyst**



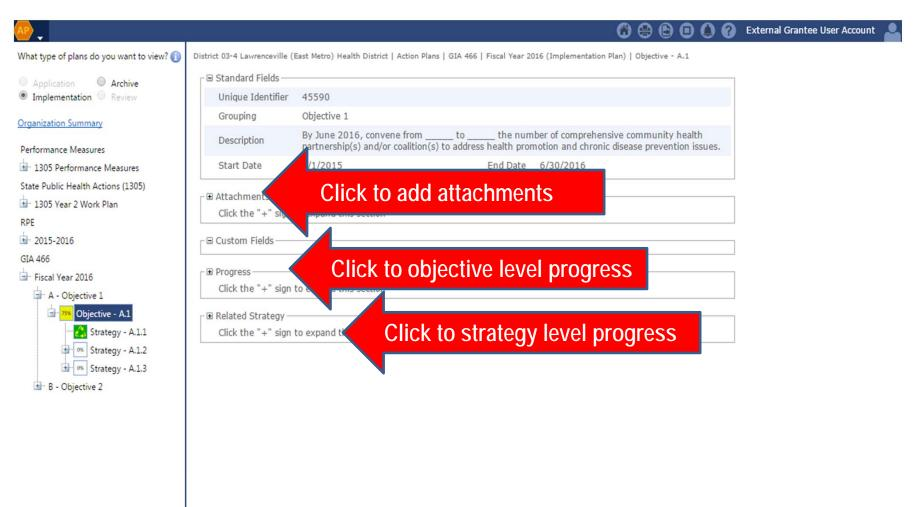
### **Catalyst Snapshot**



## **Catalyst Snapshot**



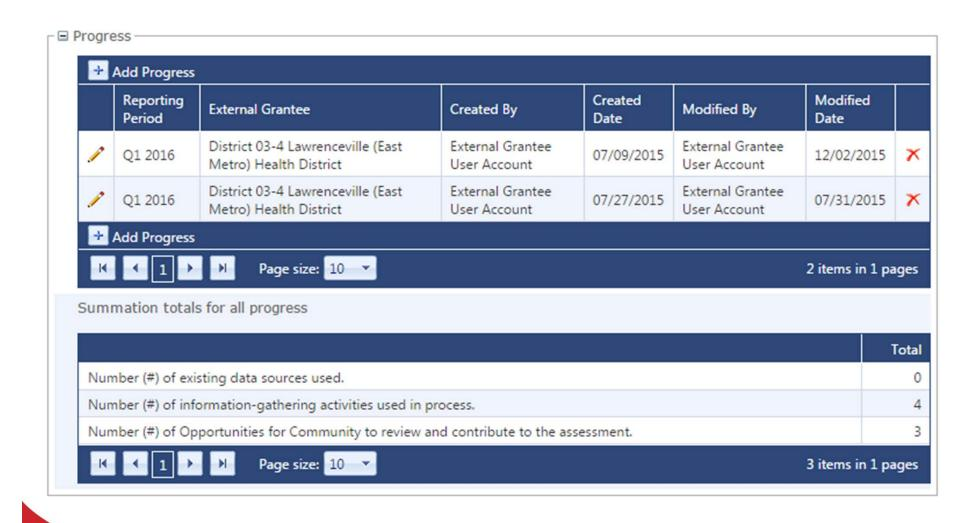
## **Catalyst Snapshot**



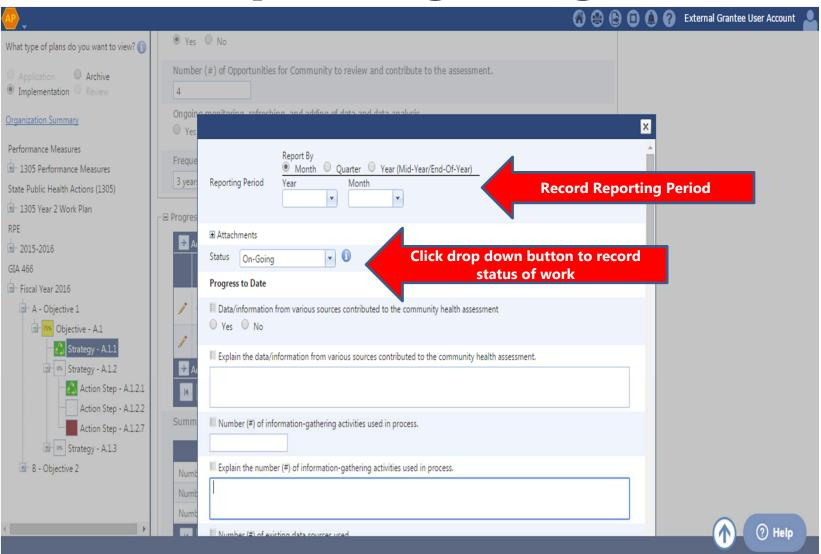
## **Reporting Progress**

- 🗎 Custom Fields —
Baseline
Data/information from various sources contributed to the community health assessment.
Number (#) of information-gathering activities used in process.  3
Number (#) of existing data sources used.  4
Demographics of the population.  ● Yes ○ No
Description of health issues and specific descriptions of population groups with particular health issues and inequities.    Yes   No
Description of factors that contribute to specific populations' health challenges.
Description of existing community assets or resources to address health issues.  • Yes • No
Number (#) of Opportunities for Community to review and contribute to the assessment.  4
Ongoing monitoring, refreshing, and adding of data and data analysis.  Yes No
Frequency of updating assessment.  3 years

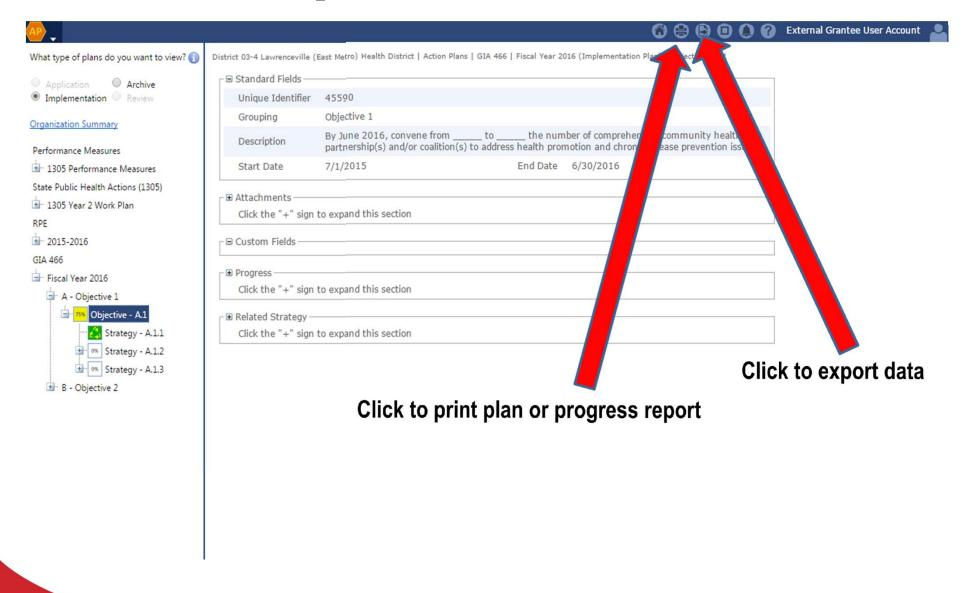
## **Reporting Progress**




## **Reporting Progress**



#### **Report Generation**



#### **Report Generation**



#### CATALYST: FULL IMPLEMENTATION



**Internal CDP Staff Training:** 

December 2015 & January 2016

**External Grantee Training:** 

January, February 2016

**Kia Powell-Threets, MS** 

Kia.Powell-Threets@dph.ga.gov



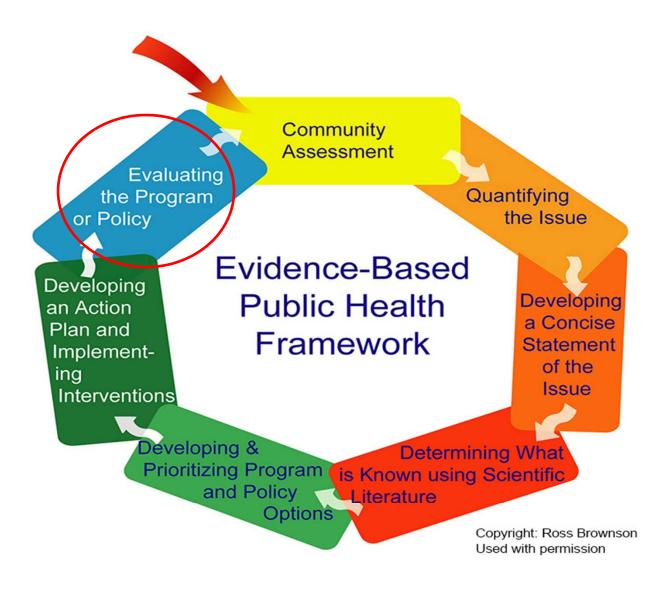
## **Evaluating Chronic Disease Prevention Initiatives**

Presentation to: Chronic Disease University

Presented by: Nicolle Dally, MPH

Date: December 3, 2015







Evaluation is a systematic method for collecting, analyzing, and using information to answer questions about how well a program is working and why.





A "program" may be any activity, project, function, or policy that has an identifiable purpose or set of objectives.



We are all in the business of promoting a healthy and safe Georgia, which means we need to...

- Understand whether your program is achieving intended results
- Drive program improvement and share information on effective practices with others

Why Should Programs be Interested in Evaluation?

- Demonstrate accountability to funders
- Provide evidence of service use, effectiveness, and demand in order to justify the need for further funding and support
- Strengthens and increase your program's capacity to contribute evidence-based knowledge to the field

Why Should Programs be Interested in Evaluation?

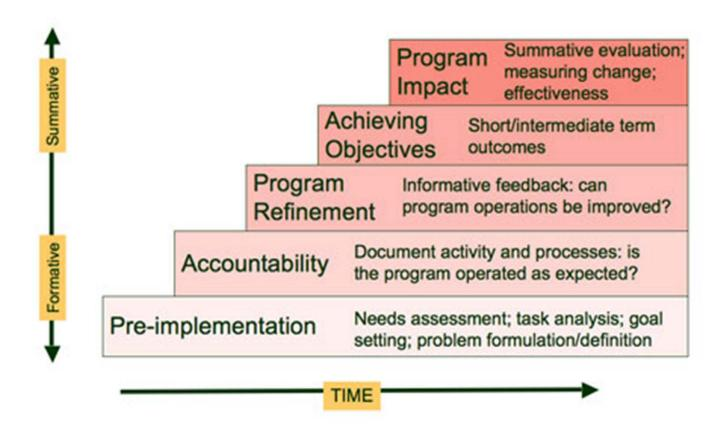
#### Myth #1 We can't afford evaluation

Myth #2 Evaluation is too complicated

Myth #3 Evaluation is a one time event done only to prove the success or failure of the program

# Commons Myths About Evaluation

#### Program Evaluation: Ages and Stages



#### Formative Evaluation

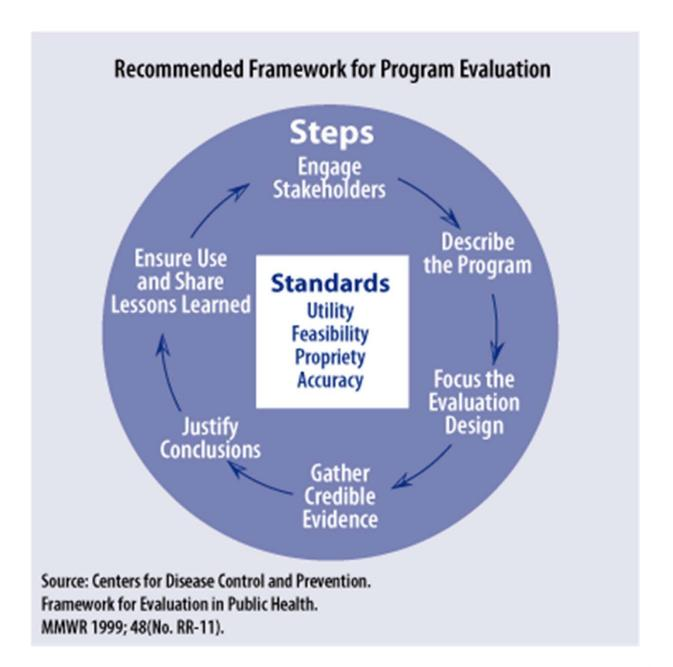
- Needs Assessment
- Evaluability Assessment
- Process or Implementation

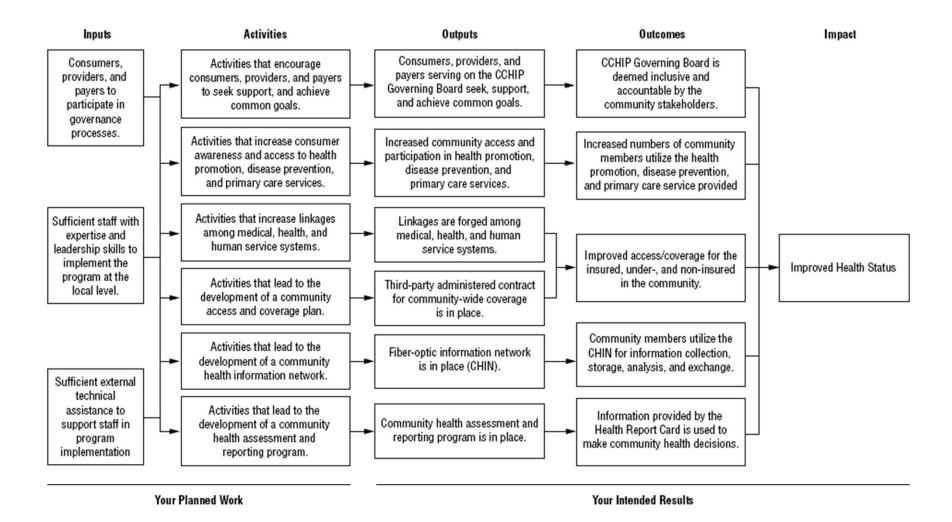
#### Summative Evaluation

- Outcome
- Impact
- Cost-Benefit and Cost-Effectiveness Analysis
- Meta Analysis

#### Types of Evaluations

## A FRAMEWORK FOR PROGRAM EVALUATION





Example of an Outcome Approach model (example drawn from the Calhoun County Health Improvement Program, funded under the Comprehensive Community Health Models of Michigan initiative).

- 1. The need for the program
- The program conceptualization
- 3. The program operations
- The outcomes from the program
- The cost and efficiency of the program

#### Common Types of Evaluation Questions

- How can the Georgia Cancer Control Consortium increase its reach and impact to prevent and control cancer in Georgia?
- 2. Are the strategies selected to increase mammography rates being implemented as intended?
- 3. What is the optimal path for achieving a specific result (e.g., getting smoke-free regulations passed)?
- 4. How are partners using the Strategic Plan For Addressing Asthma in Georgia?

# Examples of evaluation questions



Nicolle Dally, MPH nicolle.dally@dph.ga.gov