# 2008 Georgia Data Summary: VIOLENT DEATH REPORTING SYSTEM



Types of violent death include: Suicide, homicide, unintentional firearm injury, legal intervention, and deaths of undetermined intent.

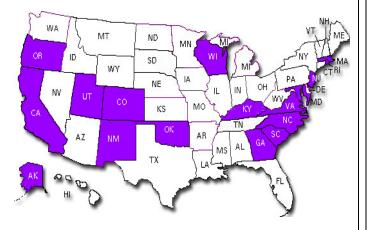
# DESCRIPTION

- The Georgia Violent Death Reporting System (GVDRS) is part of the National Violent Death Reporting System (NVDRS)
- Population-based system
- Collects detailed information on victims and suspects, including demographics, location of injury and death, weapon type, and precipitating circumstances.
- Able to report on multiple-death incidents, including mass shootings and homicide-suicides

# **MULTIPLE SOURCES OF DATA**

- Death certificates
- Medical examiner and/or coroner death investigations
- Law enforcement records
- Crime laboratory records

# STATES CURRENTLY PARTICIPATING IN NVDRS



# **NVDRS GOALS**

- Inform decision makers about the magnitude, trends, and characteristics of violent death
- Evaluate and continue to improve state-based violence prevention policies and programs

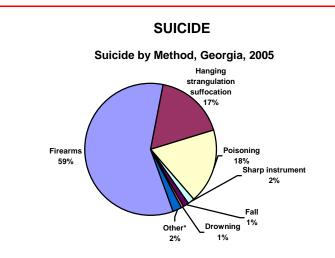
## NUMBER AND PERCENT OF RESIDENT VICTIMS BY TYPE OF VIOLENT DEATH, GEORGIA 2005

Type of Violent Death	2005		
Type of violent Death	Number	%	
Suicide	897	51	
Homicide	656	37	
Undetermined intent	166	9	
Unintentional firearm injury	16	1	
Legal intervention	33	2	
Total	1,768	100	

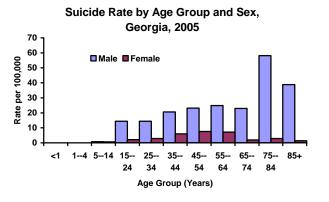
## NUMBER AND RATE OF SUICIDES AND HOMICIDES BY PUBLIC HEALTH DISTRICT, GEORGIA, 2005

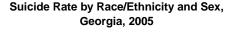
Public Health District Suicide		Homicide		
	#	Rate	#	Rate
1-1 Northwest (Rome)	81	13.9	24	4.1
1-2 North Georgia (Dalton)	42	10.7	14	3.6
2 North (Gainesville)	52	9.5	8	1.5
3-1 Cobb-Douglas	62	8.0	44	5.7
3-2 Fulton	71	7.8	120	13.1
3-3 Clayton County (Morrow)	23	8.6	26	9.7
3-4 East Metro (Lawrenceville)	70	7.9	41	4.6
3-5 DeKalb	48	7.1	74	10.9
4 LaGrange	87	12.0	22	3.0
5-1 South Central (Dublin)	21	14.8	11	7.7
5-2 North Central (Macon)	56	11.3	44	8.8
6 East Central (Augusta)	39	8.9	29	6.6
7 West Central (Columbus)	37	10.4	31	8.7
8-1 South (Valdosta)	20	8.5	33	14.0
8-2 Southwest (Albany)	34	9.4	21	5.8
9-1 Coastal (Savannah)	49	14.6	44	13.1
9-2 Southeast (Waycross)	31	6.1	26	5.1
10 Northeast (Athens)	47	11.3	15	3.6
Other GA Residents	27		29	
Total	897	9.9	656	7.2

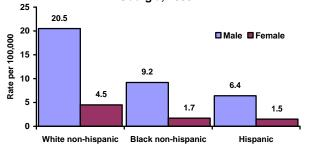
<u>Note:</u> Death rates are per 100,000 persons. These are crude rates rather than age-adjusted rates.



\*Other=Blunt instrument; punching, hitting, kicking; fire, burn; motor, transport vehicle







#### **TOP SUICIDE CIRCUMSTANCES,\* 2005**

Current mental health problem	31%	
Crisis within the past two weeks	26%	
Intimate partner problem	23%	
Person left a suicide note	22%	
Ever treated for mental illness	19%	
Disclosed intent to commit suicide	18%	
Current depressed mood	15%	
Current treatment for mental illness	15%	
* Note: Circumstances were known for 75% of suicides: categories were not		

\* <u>Note:</u> Circumstances were known for 75% of suicides; categories were not mutually exclusive.

Date updated: August 2008 Publication number: DPH08/188HW



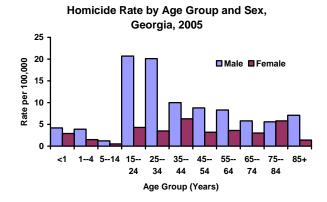
Other

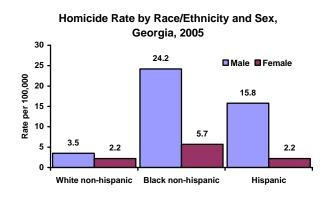
2%

Fire, burn

1%

\*Other=Poisoning; drowning, fire, burn; shaking; intentional neglect





### **TOP HOMICIDE CIRCUMSTANCES,\* 2005**

Involved other argument, abuse, or conflict	41%	
Precipitated by another crime	23%	
Intimate partner violence	21%	
Drug-related	13%	
* Note: Circumstances were known for 61% of homicides; categories were		

\* <u>Note:</u> Circumstances were known for 61% of homicides; categories were not mutually exclusive.

#### **DATA SOURCES**

- 1. Georgia Violent Death Reporting System www.health.state.ga.us/epi/cdiee/gvdrs.asp
- 2. National Violent Death Reporting System
- www.cdc.gov/ncipc/profiles/nvdrs/default.htm