

Georgia MMP Provider Fact Sheet



What is the Medical Monitoring Project (MMP)?

- MMP is an ongoing population-based surveillance system that is designed to assess clinical outcomes and behaviors of HIV-infected adults receiving care in the U.S.
- It is currently conducted in 17 states and 6 cities by local and state public health departments in collaboration with the Centers for Disease Control and Prevention (CDC).
- Data is collected through patient interviews and medical chart abstractions.

What kind of data is collected and how might it be of interest to my practice?

 The following provide a few examples of the type of data collected from MMP patient interviews:

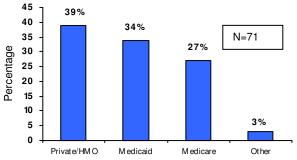
Patient Demographic Information, 2008

Race/Ethnicity				
	Male	Female	Total	
	(n [‡] =78)	(n=31)	(n=109)	
	No. (%)	No. (%)	No (%)	
White, Non-Hispanic	19 (24)	4 (13)	23 (21)	
Black, Non-Hispanic	49 (63)	25 (81)	74 (68)	
Hispanic, All Races	7 (9)	0 (0)	7 (6)	
Other ¹	3 (4)	2 (6)	5 (5)	

1"Other" includes American Indian/Alaskan Native, Asian, American Indian/Alaskan Native, Multiracial, and Native Hawaiian/Pacific Islander.

Age At The Time Of Interview			
	Male	Female	Total
	(n=78)	(n=31)	(n=109)
	No. (%)	No. (%)	No. (%)
18-24	0 (0)	2 (6)	2 (2)
25-34	8 (10)	2 (6)	10 (9)
35-44	33 (42)	6 (19)	39 (36)
45-54	24 (31)	17 (55)	41 (38)
55+	13 (17)	4 (13)	17 (16)

Medical Coverage in the Last 12 Months*



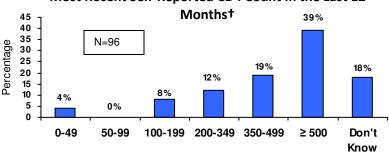
^{*}Among those who had medical coverage or health insurance in the past 12 months (n=71).

Clinical Outcomes, 2008

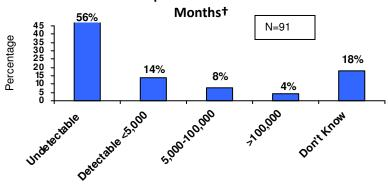
Median Number (And Range) Of Self-Reported CD4 And HIV Viral Load Tests In The Last 12 Months

	Male	Female	Total
CD4 Count	4.0 (1-12)	4.0 (2-12)	4.0 (1-12)
	n =66	n =26	n =92
HIV Viral Load	4.0 (1-12)	4.0 (1-10)	4.0 (1-12)
	n=63	n=24	n=87

Most Recent Self-Reported CD4 Count in the Last 12



Most Recent Self-Reported Viral Load Test in the Last 12



 $[\]ensuremath{^{\dagger}}$ Among those who ever had the respective test, excluding refused and skipped.

Time Between HIV Diagnosis And Entry Into HIV Care*				
	Male	Female	Total (n=90)	
	(n=62)	(n=28)		
	No. (%)	No. (%)		
Less Than Or Equal	44 (71)	24 (86)	68 (76)	
To 3 Months				
Between 3 And 12	7 (11)	2 (7)	9 (10)	
Months				
Greater Than 12	11 (18)	2 (7)	13 (14)	
Months				

^{*}HIV medical care is defined as self-reported visit to an HIV care provider.

Currently Taking Antiretroviral Medications			
	Male	Female	Total
	(n=77)	(n=31)	(n=108)
	No. (%)	No. (%)	No. (%)
No	7 (9)	9 (29)	16 (15)
Yes	70 (91)	22 (71)	92 (85)

[†]Categories are not mutually exclusive. HMO = Health Maintenance Organization [‡] For the purposes of this Fact Sheet, n always refers to the number of participants who responded to a specific question

Sexual Behavior, 2008

Number Of Sexual Partners In The Last 12 Months*				
	MSM (n=41) MSW (n=10) WSM (n=1			
	No. (%)	No. (%)	No. (%)	
One	15 (37)	6 (60)	16 (94)	
Two Or More	26 (63)	4 (40)	1 (6)	

Reported Unp	rotected Vaginal Or Anal Sex
With At Least 1	Partner In The Last 12 Months*

	MSM (n=36)	MSW (n=8)	WSM (n=17)
	No. (%)	No. (%)	No. (%)
No	24 (67)	6 (75)	10 (59)
Yes	12 (33)	2 (25)	7 (41)

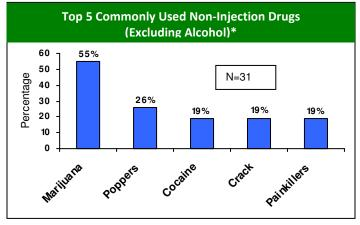
^{*(}MSM) Men who have sex with men (MSW) Men who have sex with women (WSM) Women who have sex with men MSM and MSW are not mutually exclusive categories

Substance Use, 2008

| No | Total (100) | Total (10

Non-Injection Drug Use In The Last 12 Months*				
Male (n=70) Female (n=28) Total (n=98)				
	No. (%)	No. (%)	No. (%)	
No	42 (60)	25 (89)	67 (68)	
Yes	28 (40)	3 (11)	31 (32)	

^{*}Excluding alcohol



^{*} Among those who reported non-injection drug use (n=31). Categories are not mutually exclusive.

Data Prepared By: Eugene Pennisi, MA, MPH, GA MMP Data Manager Georgia Department of Public Health (404)657-4046 alpennisi@dhr.state.ga.us



Unmet Needs for Ancillary Services, 2008

Most Frequently Reported Unmet Needs In The Last 12 Months*				
	Male	Female	Total	
	No. (%)	No. (%)	No. (%)	
Finding Dental	(n=25)	(n=15)	(n=40)	
Services	9 (36)	5 (33)	14 (35)	
Social Services	(n=17)	(n=7)	(n=24)	
	5 (29)	2 (29)	7 (29)	
Mental Health	(n=22)	(n=14)	(n=36)	
Counseling	4 (18)	3 (21)	7 (19)	
Help Finding	(n=13)	(n=5)	(n=18)	
Shelter/Housing	6 (46)	0 (0)	6 (33)	
HIV Case	(n=21)	(n=18)	(n=39)	
Management	3 (14)	2 (11)	5 (13)	
Transportation	(n=12)	(n=12)	(n=24)	
Assistance	4 (33)	1 (8)	5 (21)	
Chore/Homemaker	(n=1)	(n=3)	(n=4)	
Services	1 (100)	2 (67)	3 (75)	

^{*}Defined as a need that the participant experienced during the past 12 months but was unable to obtain during that period. Denominator=the number of participants who needed the specific service (n). Categories are not mutually exclusive.

Why should I participate in MMP?

- The information collected through MMP may be used by HIV prevention planning groups, clinicians, Ryan White consortia, and policy leaders to help plan services and advocate for additional resources.
- MMP presents a unique opportunity to contribute to knowledge about HIV care in the U.S.
- MMP's true success depends upon the participation of HIV care providers like you.

Limitations

• In 2008, response rates were lower than anticipated. Consequently, the data presented here are neither representative nor generalizable.

Questions about MMP?

• If you are interested in learning more about MMP or have any questions, please contact:

Jianglan White, MD, MPH, GA MMP Principal Investigator (404) 657-2601 jzwhite@dhr.state.ga.us

Sarah Loch, MPH, GA MMP Project Coordinator (404) 657-2612 seloch@dhr.state.ga.us

Barbara Blake, RN, PhD, ACRN, GA MMP PAB Member (770) 423-6385 bblake@kennesaw.edu

Jacqueline Muther, GA MMP CAB Member (404) 616-6230 jmuther@gmh.edu