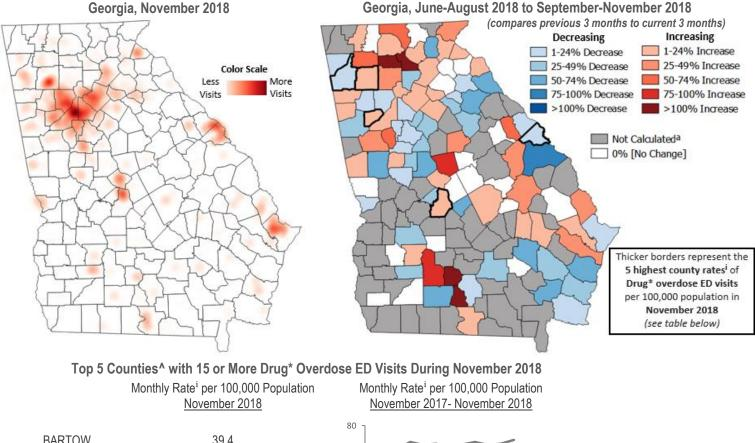
Syndromic Surveillance Drug Overdose Emergency Department Visits: Georgia, November 2018

What is Syndromic Surveillance (SS)? SS is used as an early detection method for potential clusters or outbreaks, by tracking drug overdose-related emergency department (ED) visits based on the patient's chief complaint upon admission and/or discharge diagnosis. There are currently 127 Georgia hospitals and urgent care facilities that share these SS data within the State Electronic Notifiable Disease Surveillance System (SendSS).

Percent Change^a of Drug* Overdose ED Visits,



County	BARTOW	39.4	80]
	DOUGLAS	24.7	0
	RICHMOND	22.7	0
	FLOYD	21.6	80
	HOUSTON	21.5	80 J

Statewide, 1,076 ED visits for Drug* overdoses occurred in November 2018, compared to 1,181 in November 2017

Data source: Suspected drug overdose ED/Urgent Care visits by chief complaint upon admission and/or discharge diagnosis reported to DPH Syndromic Surveillance. See data limitations here.

Drug* Overdose ED Visits by Patient Zip Code^,

Note: SS data is not the same as emergency department discharge data; drug overdose SS data is limited and based on accuracy of chief complaint and/or discharge diagnosis and what is reported to DPH SS. Data shown on this report may not depict the true burden of drug overdose in Georgia.



^{*}Drugs may include any over the counter, prescription, or illicit drug.

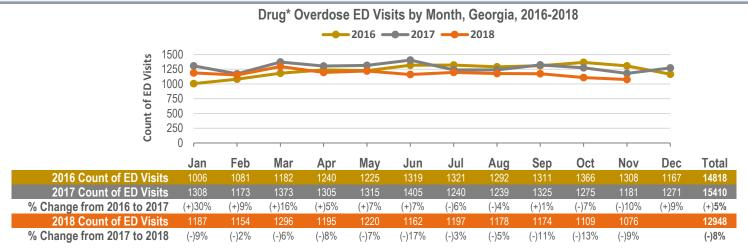
[^]Zip code and county are based on patient residence.

Rate indicates visits per 100,000 persons using 2017 Census data as the denominator. Excluded rates for counties with <15 visits.

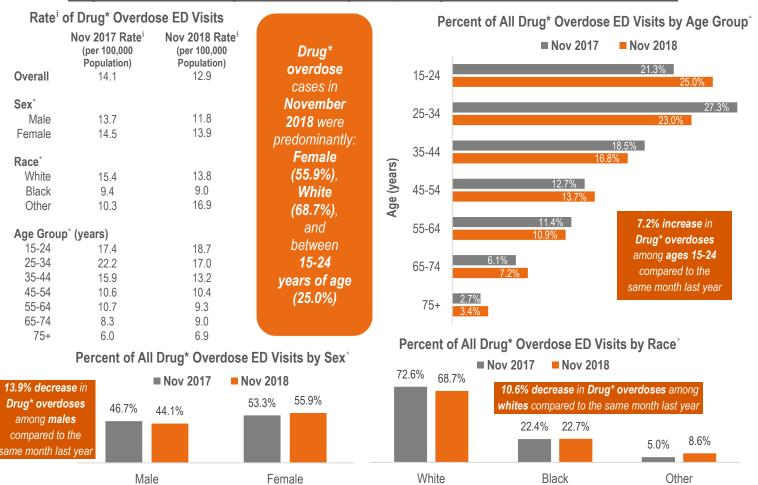
^aPercent change data by county excludes counties with less than 3 visits.

Note: All data excludes patients ≤14 years of age. Counts represent the number of ED visits instead of the number of patients, therefore, patients with repeat visits may have been counted more than once.

Syndromic Surveillance Drug Overdose Emergency Department Visits: Georgia, November 2018



Drug* Overdose ED Visits by Sex, Race, and Age Group, Georgia, November 2017 and November 2018



Link(s) of interest:

CDC Highlights from the Annual Surveillance Report of Drug-Related Risks and Outcomes – United States, 2018

Georgia Prescription Drug Monitoring Program 2016-2017 Report

Data source: Suspected drug overdose ED/Urgent Care visits by chief complaint upon admission and/or discharge diagnosis reported to DPH Syndromic Surveillance. See data limitations here.

Note: SS data is not the same as emergency department discharge data; drug overdose SS data is limited and based on accuracy of chief complaint and/or discharge diagnosis and what is reported to DPH SS. Data shown on this report may not depict the true burden of drug overdose in Georgia.



^{*}Drugs may include any over the counter, prescription, or illicit drug.

Rate indicates visits per 100,000 persons using 2017 Census data as the denominator. Excluded rates for counties with <15 visits.

^{*}Cases with unknown sex, race, and age group were excluded from respective analyses.

Note: All data excludes patients ≤14 years of age. Counts represent the number of ED visits instead of the number of patients, therefore, patients with repeat visits may have been counted more than once.