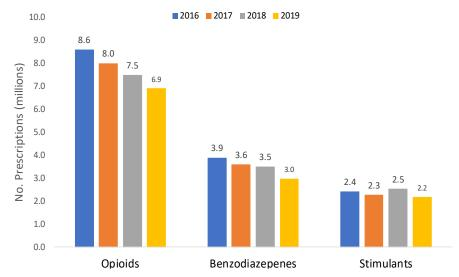
# Georgia Prescription Drug Monitoring Program (PDMP) Monthly Report—June 2020

<u>What is the PDMP?</u> The PDMP is an electronic database used to collect, monitor, and analyze prescribing and dispensing data about controlled substances (such as opioids, benzodiazepines and stimulants) in Georgia. The PDMP collects details of every Schedule II – V prescription drug order dispensed in Georgia. The purpose of this report is to describe opioid prescribing patterns in Georgia on a monthly basis. For more information on the PDMP and the indicators included in this report, please refer to pages 2-7 of the most recent annual report <u>here.</u>

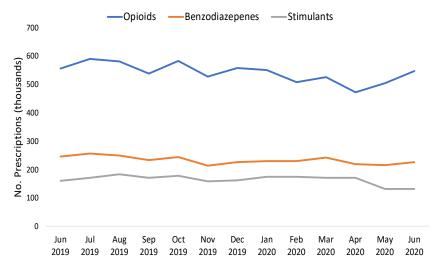
### Prescriptions by Drug Type & Year, Georgia, 2016-2019



From 2018 to 2019, the number of opioid prescriptions decreased by 8% and benzodiazepine prescriptions also decreased by 14%. Stimulant prescriptions decreased by 14%.

#### Prescriptions by Drug Type & Month, Georgia, 2019-2020

Over the past year, opioid, benzodiazepine, and stimulant prescriptions dispensed each month have generally trended downward, with the exception of an opioid prescriptions increase in June 2020.

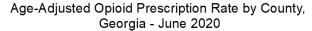


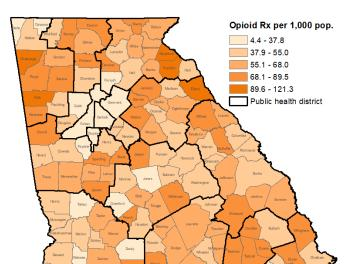
Prescription Drug Monitoring Program Indicators, Georgia, June 2019 - June 2020													
Indicator description	Jun 2019	Jul 2019	Aug 2020	Sep 2019	Oct 2019	Nov 2019	Dec 2019	Jan 2020	Feb 2020	Mar 2020	Apr 2020	May 2020	Jun 2020
No. opioid prescriptions	556,447	590,147	581,839	538,776	582,445	528,098	558,353	551,335	507,471	526,648	471,759	504,435	547,170
No. benzodiazepine prescriptions	245,490	255,646	249,429	232,344	243,965	213,747	225,490	230,331	214,003	241,668	218,057	214,423	225,451
No. stimulant prescriptions	159,977	170,885	183,180	170,808	178,383	158,316	160,868	175,091	163,385	169,995	145,804	130,556	132,086
No. opioid patients	443,901	456,409	453,424	430,542	452,073	423,489	437,800	431,979	410,044	413,357	370,632	402,245	432,464
No. registered users*	56,924	58,032	58,889	59,746	60,204	61,224	61,773	62,161	62,635	62,960	63,085	63,605	64,117
No. of patient inquiries	746,668	807,971	817,645	767,423	838,197	729,851	776,065	836,588	751,951	720,370	785,500	805,704	944,492

<sup>\*</sup>Indicates the total number of active registered users on the last day of each month

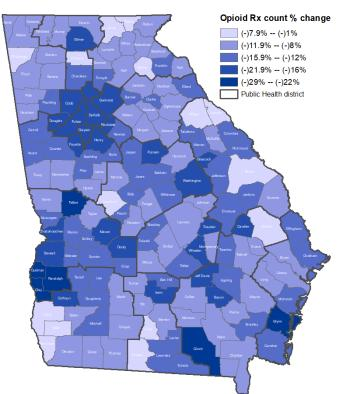


# Georgia Prescription Drug Monitoring Program (PDMP) Monthly Report—June 2020

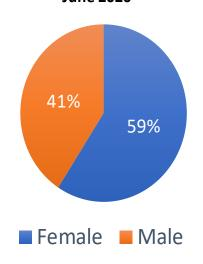




#### Percent Change in Opioid Prescription Count by County, Georgia, April - June 2020 vs April - June 2019



Opioid Prescriptions by Sex, Georgia -June 2020



### Opioid Prescription Rate by Age, Georgia - June 2020

