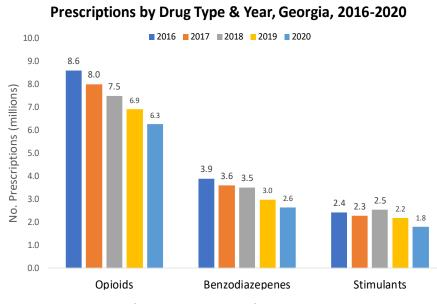
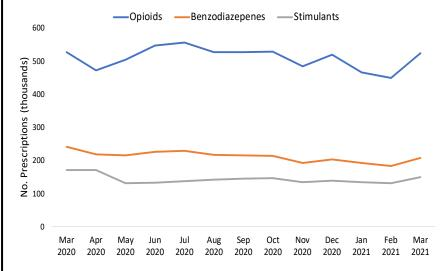
Georgia Prescription Drug Monitoring Program (PDMP) Monthly Report—March 2021

<u>What is the PDMP?</u> The PDMP is an electronic database used to collect, monitor, and analyze prescribing and dispensing data about controlled substances (such as opioids, benzodiazepines and stimulants) in Georgia. The PDMP collects details of every Schedule II – V prescription drug order dispensed in Georgia. The purpose of this report is to describe opioid prescribing patterns in Georgia on a monthly basis. For more information on the PDMP and the indicators included in this report, please refer to pages 2-7 of the most recent annual report <u>here</u>.



From 2019 to 2020, the number of opioid prescriptions decreased by 9%, benzodiazepine prescriptions by 12%, and stimulant prescriptions by 18%.

Prescriptions by Drug Type & Month, Georgia, 2020-2021

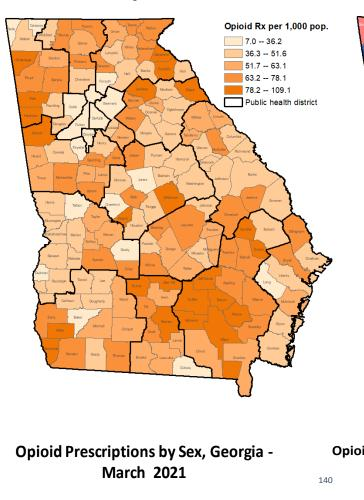


| lay 2020 504,435 | Jun 2020 547,170 | Jul 2020 | Aug 2020 | Son 2020 | 0.10000 | | | | | |
|---------------------|---------------------|----------------------------------|------------------------------------------------|-----------------------------|--------------------------------------------------------------------------------|-------------------------------------------------------------------------------------------------|----------------------------------------------------------------------------------------------------------------|---------------------------------------------------------------------------------------------------------------------------------|--------------------------------------------------------------------------------------------------------------------------------------------------|-----------------------------------------------------------------------------------------------------------------------------------------------------------------|
| 504,435 | E47 170 | | 0 0 0 | 3ep 2020 | Oct 2020 | Nov 2020 | Dec 2020 | Jan 2021 | Feb 2021 | Mar 2021 |
| | 547,170 | 556,515 | 526,731 | 527,316 | 529,346 | 484,118 | 519,023 | 466,180 | 448,737 | 524,408 |
| 214,423 | 225,451 | 228,669 | 217,334 | 214,524 | 213,266 | 191,920 | 202,556 | 192,357 | 183,665 | 206,728 |
| 130,556 | 132,086 | 136,834 | 140,988 | 144,621 | 146,366 | 134,747 | 139,024 | 133,632 | 130,367 | 149,862 |
| 402,245 | 432,464 | 435,096 | 420,690 | 418,651 | 419,211 | 391,130 | 404,662 | 377,025 | 367,657 | 411,941 |
| 63,605 | 64,117 | 64,784 | 65,429 | 68,423 | 68,963 | 69,350 | 69,832 | 70,144 | 70,441 | 70,825 |
| 805,704 | 944,492 | 993,708 | 996,671 | 1,013,304 | 1,016,977 | 973,176 | 1,045,773 | 1,019,244 | 971,640 | 1,083,748 |
| | 63,605 805,704 | 63,605 64,117 805,704 944,492 | 63,605 64,117 64,784 805,704 944,492 993,708 | 63,605 64,117 64,784 65,429 | 63,605 64,117 64,784 65,429 68,423 805,704 944,492 993,708 996,671 1,013,304 | 63,605 64,117 64,784 65,429 68,423 68,963 805,704 944,492 993,708 996,671 1,013,304 1,016,977 | 63,605 64,117 64,784 65,429 68,423 68,963 69,350 805,704 944,492 993,708 996,671 1,013,304 1,016,977 973,176 | 63,605 64,117 64,784 65,429 68,423 68,963 69,350 69,832 805,704 944,492 993,708 996,671 1,013,304 1,016,977 973,176 1,045,773 | 63,605 64,117 64,784 65,429 68,423 68,963 69,350 69,832 70,144 805,704 944,492 993,708 996,671 1,013,304 1,016,977 973,176 1,045,773 1,019,244 | 63,605 64,117 64,784 65,429 68,423 68,963 69,350 69,832 70,144 70,441 805,704 944,492 993,708 996,671 1,013,304 1,016,977 973,176 1,045,773 1,019,244 971,640 |

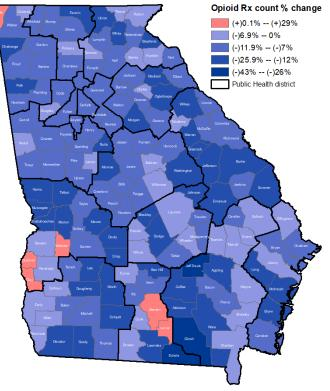
Indicates the total number of active registered users on the last day of each month

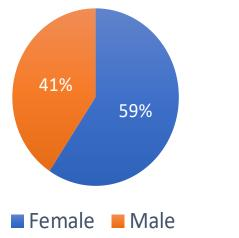


Georgia Prescription Drug Monitoring Program (PDMP) Monthly Report—March 2021

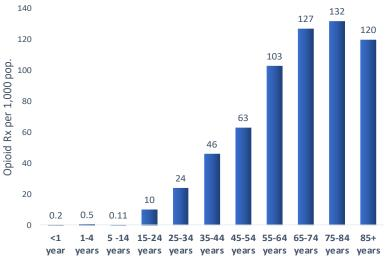


Age-Adjusted Opioid Prescription Rate by County, Georgia - March 2021 Percent Change in Opioid Prescription Count by County, Georgia, Jan - Mar 2021 vs Jan - Mar 2020





Opioid Prescription Rate by Age, Georgia - March 2021



For additional drug surveillance reports please visit the Georgia DPH Drug Surveillance Unit website

