

Board of Public Health Meeting

Tuesday, February 12, 2013



Board Member Introduction

Cynthia Mercer, M.D.

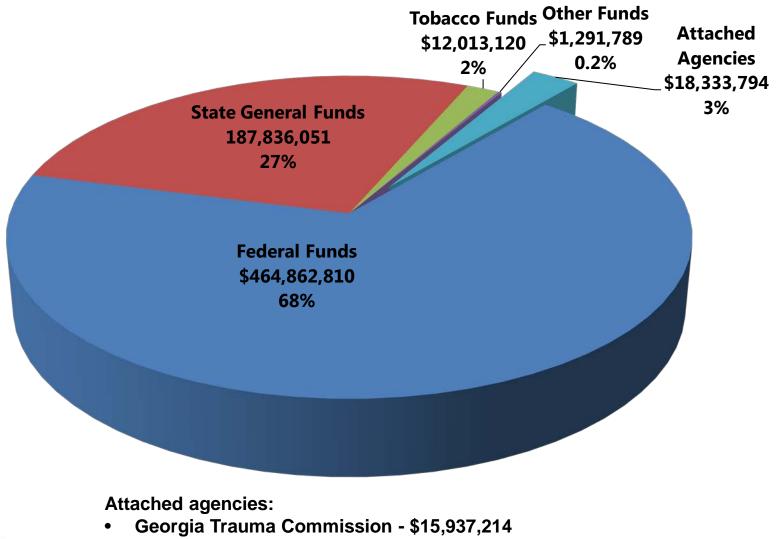
Commissioner's Update

Brenda Fitzgerald, MD

Amended FY2013 & FY2014 Budget Update

Dionne Denson

DPH FY13 Total Funds Budget Total Funds = \$684,337,564



Brain & Spinal Injury Trust Fund - \$2,396,580

AFY13 Recommendation

Adolescent & Adult Health Promotion

Eliminate three vacant positions in adolescent health and youth development due to organizational restructure.	(\$172,243)
Reduce funds for programmatic grant-in-aid <i>(Columbus STD program)</i> Provide funds for the SHAPE Initiative contract Adult Essential Health Treatment Services	(\$30,000) \$85,000
Reduce funds for hypertension outreach services.	(\$511,737)
House Restored this funding	(\$311,737)
Departmental Administration	
• Reduce funds for personal services (\$1,880,240) and operating expenses (\$40,000).	(\$1,920,240)
Reduce funds to reflect an adjustment in property liability premiums.	(\$7,399)
Reflect an adjustment in telecommunications expenses.	\$2,642,703
Emergency Preparedness	
Eliminate one-time funds to evaluate a real-time interactive web-based quality assessment and assurance system utilizing American Association of Neurological Surgeons (AANS) approved evidence-based medicine for Traumatic Brain Injury.	(\$350,000)
Infant & Child Essential Health Treatment Services	
Replace state funds with existing federal funds in the oral health prevention program.	(\$475,340)
Reduce funds for programmatic grant-in-aid. Children's Medical Services (\$576,574); Genetics/Sickle Cell (\$525,172)	(\$1,101,746)
Recognize contract savings by moving high cost hemophilia clients into the federal Pre-existing Condition Insurance Plan (PECIP).	(\$478,036)
House Version (\$498,000)	
Infant & Child Health Promotion	
Reduce funds for programmatic grant-in-aid. (Rome Foster Care program)	(\$27,500)
Public Health Grants to Counties	-
Reduce funds for programmatic grant-in-aid. (Health Check Outreach)	(\$493,276)
Governor 's Recommendation House	(\$2,839,814) (\$2,348,041)
	rotect Lives

AFY13 Budget Summary

GOVERNOR			HOUSE		
State General Funds	FY2013 Budget	AFY13 Changes	AFY13 Recommendation	Changes	House Version
Adolescent and Adult Health Promotion	\$3,751,224	(\$117,243)	\$3,633,981	(\$117,243)	\$3,633,981
Adult Essential Health Treatment Services	\$611,737	(\$511,737)	\$100,000	(\$0)	\$611,737
Departmental Administration	\$20,360,920	\$715,064	\$21,075,984	\$715,064	\$21,075,984
Emergency Preparedness	\$2,753,939	(\$350,000)	\$2,403,939	(\$350,000)	\$2,403,939
Epidemiology	\$4,049,176		\$4,049,176		\$4,049,176
Immunization	\$2,505,125		\$2,505,125		\$2,505,125
Infant and Child Essential Health Treatment Services	\$22,079,771	(\$2,055,122)	\$20,024,649	(\$2,075,086)	\$20,004,685
Infant and Child Health Promotion	\$12,203,708	(\$27,500)	\$12,176,208	(\$27,500)	\$12,176,208
Infectious Disease Control	\$30,499,493		\$30,499,493		\$30,499,493
Inspections and Environmental Hazard Control	\$3,571,617		\$3,571,617		\$3,571,617
Public Health Grants to Counties	\$81,858,779	(\$493,276)	\$81,365,503	(\$493,276)	\$81,365,503
Vital Records	\$3,590,562		\$3,590,562		\$3,590,562
Total State General Funds	\$ \$187,836,051	(\$2,839,814)	\$184,996,237	(\$2,348,041)	\$185,488,010
Tobacco Funds:					
Administration	\$131,795		\$131,795		\$131,795
Adolescent and Adult Health Promotion	\$5,152,439		\$5,152,439		\$5,152,439
Adult Essential Health Treatment Services	\$6,613,249		\$6,613,249		\$6,613,249
Epidemiology	\$115,637		\$115,637		\$115,637
Total Tobacco Funds	\$12,013,120		\$12,013,120		\$12,013,120
Total DPH State Fund Changes	\$199,849,171	(\$2,839,814)	\$197,009,357	(\$2,348,041)	\$197,501,130

FY14 State Funds Recommendation

Adolescent & Adult Health Promotion

Eliminate three vacant positions in adolescent health and youth development due to organizational restructure.	(\$239,233)
Reduce funds for programmatic grant-in-aid. (Columbus STD program)	(\$60,000)
Transfer tobacco settlement funds for the Georgia Center for Oncology Research and Education (CORE) (\$275,000) and Regional Cancer Coalitions (\$1,204,740) from the Department of Economic Development to the Department of Public Health.	\$1,479,740
Provide funds for the SHAPE Initiative contract.	\$170,625
Adult Essential Health Treatment Services	
Eliminate funds for hypertension outreach services.	(\$611,737)
Departmental Administration	
Reduce funds for personal services (\$1,880,240) and operating expenses (\$40,000).	(\$1,920,240)
Increase funds to reflect an adjustment in TeamWorks billings.	\$23,376
Reflect adjustment in telecommunications expenses.	\$1,967,384
Emergency Preparedness	
Eliminate one-time funds to evaluate a real-time interactive web-based quality assessment and assurance system utilizing American Association of Neurological Surgeons (AANS) approved evidence-based medicine for Traumatic Brain Injury.	(\$350,000)
Infant & Child Essential Health Treatment Services	
Reduce funds for programmatic grant-in-aid.	(\$1,101,746)
Children's Medical Services (\$576,574); Genetics/Sickle Cell (\$525,172)	,
Replace state funds with existing federal funds in the oral health prevention program.	(\$274,657)
Recognize contract savings by moving high cost hemophilia clients into the federal Pre-existing Condition Insurance Plan (PECIP).	(\$239,018)
Increase funds for the sickle cell disease treatment contract.	\$150,000
Infant & Child Health Promotion	
Reduce funds for programmatic grant-in-aid. (Rome Foster Care program)	(\$55,000)
Public Health Grants to Counties	
Reduce funds for programmatic grant-in-aid. (Health Check Outreach)	(\$986,551)
All Programs-Statewide change	
Increase funds to reflect an adjustment in the employer share of the Employees' Retirement System.	\$5,683,105
Governor's Recommendation	\$3,636,048

FY14 Budget Summary

State Concrel Funda			FY2014
State General Funds	FY2013 Budget	FY14 Change	Recommendation
Adolescent and Adult Health Promotion	\$3,751,224	(\$102,540)	\$3,648,684
Adult Essential Health Treatment Services	\$611,737	(\$608,566)	\$3,171
Departmental Administration	\$20,360,920	\$429,417	\$20,790,337
Emergency Preparedness	\$2,753,939	(\$302,807)	\$2,451,132
Epidemiology	\$4,049,176	\$27,028	\$4,076,204
Immunization	\$2,505,125	\$2,139	\$2,507,264
Infant and Child Essential Health Treatment Services	\$22,079,771	(\$1,434,880)	\$20,644,891
Infant and Child Health Promotion	\$12,203,708	(\$10,970)	\$12,192,738
Infectious Disease Control	\$30,499,493	\$158,129	\$30,657,622
Inspections and Environmental Hazard Control	\$3,571,617	\$49,242	\$3,620,859
Public Health Grants to Counties	\$81,858,779	\$3,898,982	\$85,757,761
Vital Records	\$3,590,562	\$51,134	\$3,641,696
DPH Budget Programs	\$187,836,051	\$2,156,308	\$189,992,359
Tobacco Funds:			
Administration	\$131,795		\$131,795
Adolescent and Adult Health Promotion	\$5,152,439	\$1,479,740	\$6,632,179
Adult Essential Health Treatment Services	\$6,613,249		\$6,613,249
Epidemiology	\$115,637		\$115,637
Total Tobacco Funds	\$12,013,120	\$1,479,740	\$13,492,860
Total DPH State Fund Changes	\$199,849,171	\$3,636,048	\$203,485,219

Questions



Legislative Proposals

David Bayne

Influenza Update


Cherie Drenzek, DVM, MS

Snapshot of 2012-13 Flu Season

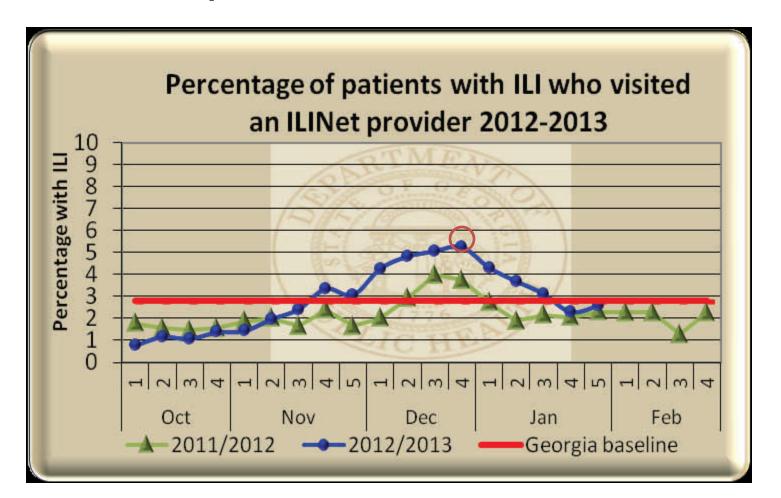
- In Georgia (and the Southeast), flu activity **began early** (mid-November) and **peaked** in late December.
- The predominant flu strain circulating in the US is **influenza A H3N2.**
- This season, we are seeing **more severe** flu-associated illness and hospitalizations, especially among those > 65 years.
- CDC data indicate that circulating flu viruses are well matched to the current vaccine strains.
- CDC estimates that the current flu vaccine is 62% effective in preventing flu.
- Last week, influenza activity remained elevated in the western United States, but **decreased** in most other areas.
- Over the last several weeks, flu activity has been greatly decreasing in Georgia.

How do we conduct surveillance for influenza?

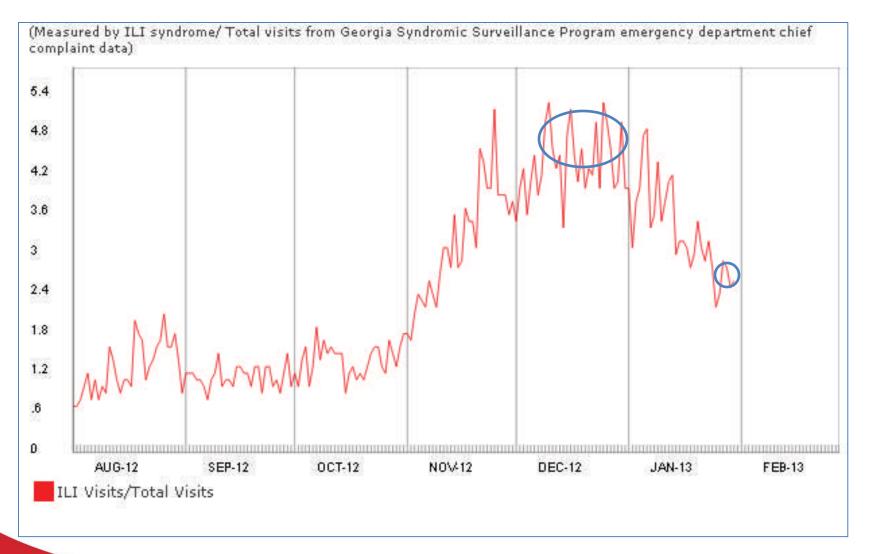
- Virologic surveillance
- Outpatient visits for ILI (sentinel clinics: ILINet)
- Outpatient visits for ILI in Emergency Departments
- Influenza hospitalizations (metro Atlanta only)
- Influenza-associated deaths
- Influenza outbreaks
- Geographic Dispersion and Intensity
- Even Google and Twitter!



Influenza Sentinel Surveillance: Outpatient Visits for ILI



Daily Percent of Visits for ILI in Georgia Emergency Departments, 2012-2013



Influenza-Associated Hospitalizations, Metro Atlanta, 2012-2013 Season (cumulative through Feb. 2, 2013)

Age Group (years)	Number of Hospitalizations (% total)	Hospitalization Rate (per 100,000 pop.)	
0-4	102 (13.6%)	37.7	
5-17	75 (10%)	10.7	
18-49	173 (23.1%)	9.6	
50-64	124 (16.6%)	18.9	
65+	274 (36.6%)	84.3	
Total	748	19.9	
\mathbf{S}_{00}			

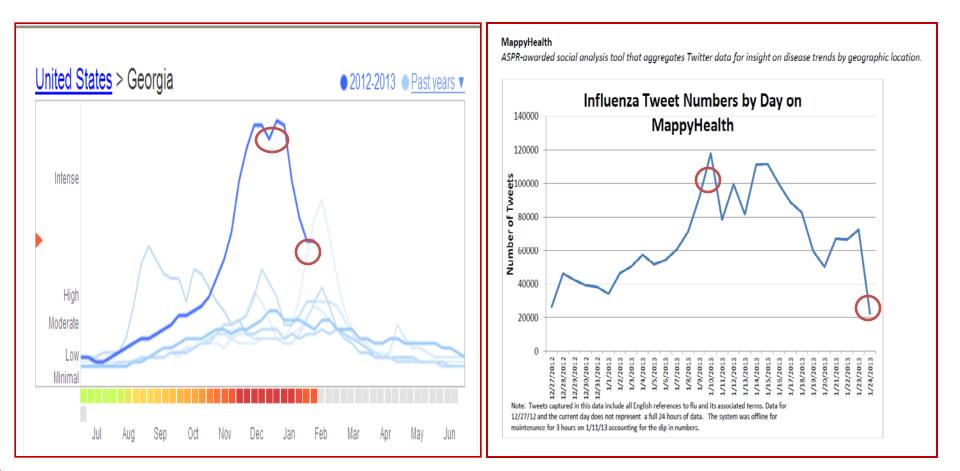
Influenza-Associated Deaths, Georgia, 2012-2013 Season (cumulative through Feb. 2, 2013)

Age Group (years)	Number of Deaths (% total)
0-4	0 (0%)
5-17	0 (0%)
18-49	0 (0%)
50-64	1 (16.7%)
65+	5 (83.3%)
Total	6

Novel Influenza Surveillance Mechanisms

Google FluTrends

Twitter



Situational Awareness Informs Mitigation

The next Board of Public Health meeting is currently scheduled on Tuesday, March 12, 2013 @ 1:00 PM.

To get added to the notification list for upcoming meetings, send an e-mail to rmshaw@dhr.state.ga.us