# Georgia Weekly Influenza Report

MMWR Week 06

Updated 2/20/2015

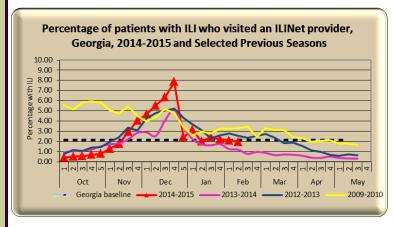
## Week 06 (Feb. 8 - Feb. 14, 2015) Synopsis

During week 06 there was regional influenza activity in Georgia with minimal occurrences of sustained flu transmission.

- Outpatient Illness Surveillance (ILINet): The proportion of outpatient visits for ILI was 1.95%, which is below the Georgia baseline of 2.1%.
- Geographic Spread of Influenza: The geographic spread of influenza in Georgia was RE-GIONAL during week 06.
- Metro Area Hospitalizations: There was I hospitalization due to influenza infection during week 06. There have been 1,040 hospitalizations due to influenza infection so far this season
- Influenza Related Deaths: There were 0 confirmed influenza-associated deaths during week 06. There have been 23 confirmed influenza-associated deaths as of 2/20/2015.
- Reported Influenza Outbreaks: There was I influenza-associated outbreak during week 06. There have been 31 influenza-related outbreaks so far this season.
- Viral Surveillance: Of the 617 Specimens tested and reported by the Georgia Public Health Laboratory (GPHL) and the National Respiratory and Enteric Virus Surveillance System (NREVSS) collaborating laboratories during week 06, 46 (7.50%) were positive for influenza.
- **RSV Viral Surveillance:** Of the **324** specimens tested and reported by the Georgia Public Health Laboratory (GPHL) and the National Respiratory and Enteric Virus Surveillance System (NREVSS) collaborating laboratories during week 06, the percent positive of **ALL** laboratory confirmed tests was **16.67**%.

#### **ILINet Provider Network Data**

Percentage of patients with ILI reported by ILINet providers (Volunteer providers who report percentage of patients with ILI seen by their practice or facility weekly. This week there are currently 23 ILINet providers reporting in Georgia.)



This Week: **1.95**% of patients seen in ILINet Provider offices were diagnosed with ILI.

Note: The Georgia baseline is formulated by averaging ILI percentage during weeks of endemic activity determined by laboratory results for influenza.

# ILINet patient visits by age group

This graph displays the number of patients seen at sentinel provider offices and diagnosed with ILI in the past week. The data are stratified by age-group.

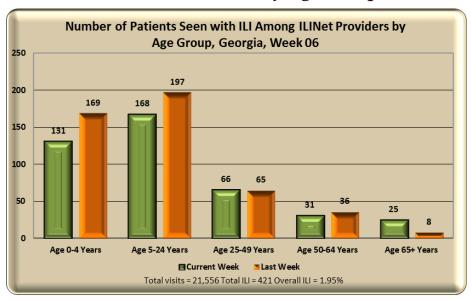
# ILI Activity Level Indicator - ILINet

(This graph uses the proportion of outpatient visits for ILI to measure the ILI severity in Georgia.) For a national view, visit <a href="http://cdc.gov/flu/weekly/">http://cdc.gov/flu/weekly/</a>)

# Council of State and Territorial Epidemiologists Report – Geographic Dispersion

(This graph reflects geographic dispersion and is not an indicator of influenza severity)

## ILINet Patient Visits By Age Group



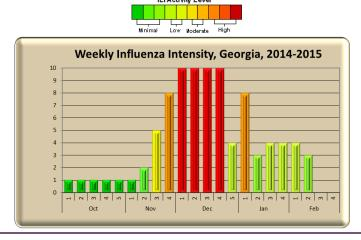
During week 06 those aged 0 to 24 years were most often seen with ILI symptoms by ILINet providers.

# **Georgia ILI Intensity Indicator**

ILI Activity Levels (1 - 10) correspond to the number of standard deviations away from the 3-year mean for the current week.

This week the intensity level is:

Minimal = 3



# Georgia ILI Geographic Dispersion

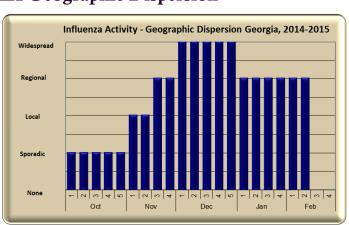
This Week's Flu Code is:

#### **REGIONAL**

Regional = Outbreaks of influenza

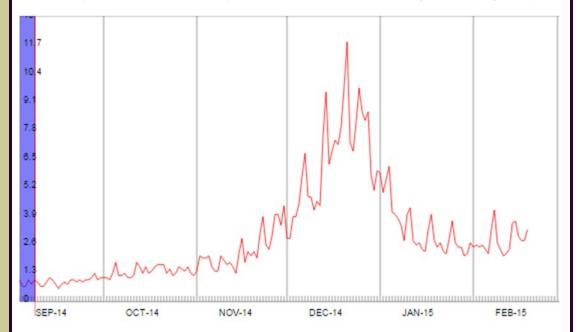
OR

Increases in ILI cases and recent laboratory-confirmed influenza cases in at least two but less than half the regions of the state with recent laboratory evidence of influenza in those regions



Syndromic Surveillance Data Daily Influenza-like Illness Syndrome (percentage of ILI visits)

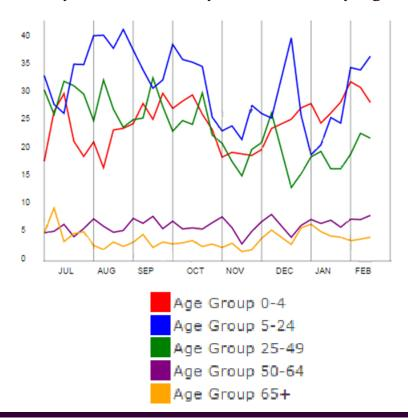
# Daily Percent of ILI Syndrome Visits to Georgia Emergency



Between week 05 and **week 06** the daily percentage of patients seen for ILI in Georgia Emergency Departments reporting to our syndromic surveillance system remained relatively the same.

#### Syndromic Surveillance Data Weekly Influenza-like Illness Syndrome (percentage of ILI visits by Age Group)

# Weekly Percent of ILI Syndrome Visits by Age Group



Influenza Hospitalizations in the eight county metro Atlanta area 2014-2015 (Emerging Infections Program data)

Influenza-Associated
Deaths 2014-2015
Statewide (Influenzaassociated deaths are a notifiable condition in Georgia)

50 - 64

65+

Total

2

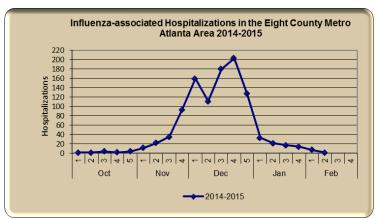
18

Influenza-Associated hospitalizations in the eightcounty metro Atlanta area (Emerging Infections Program data)

Influenza-Associated deaths reported to Public Health

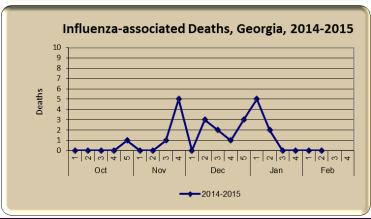
# Georgia Influenza-Associated Hospitalizations and Deaths

	Number of Hospitaliza- tions (8– County Metro-Area Only)	Hospitalization Rate (Cases/100,000 people)
0 - 4	88 (8.5%)	32.66
5 -17	104 (10.0%)	14.58
18 - 49	187 (18.0%)	10.29
50 - 64	147 (14.1%)	21.20
65+	514 (49.4%)	138.79
Total	1,040 (For confirmation, these data are de-	27.71
Age Group	Number of Deaths	
0 - 4	I	
5 -17	0	
18 - 49	2	



23 (death data includes all confirmed influenza

-associated deaths, 9/29/2014-2/20/2015)



# Georgia Virologic Surveillance Data

GEORGIA DEPARTMENT OF PUBLIC HEALTH

> 2 Peachtree St. N.W. Atlanta, GA 30303

Phone: 404-463-4625 Fax: 404-657-7517 E-mail: Audrey.Kunkes@dph.ga.gov

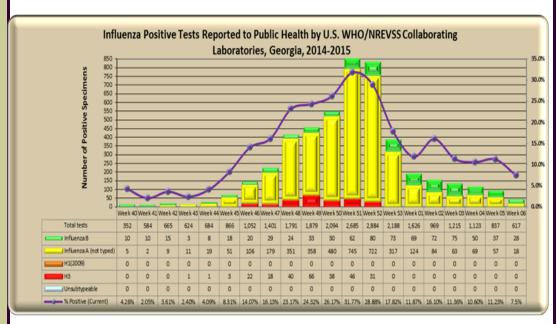
GA DPH on the web! http://dph.georgia.gov/

### Georgia threshold of RSV season onset and end

RSV season onset is defined as the first week of two (2) consecutive weeks when the percent positive of **ALL** lab confirmed tests are greater than or equal to 10%. The end of RSV season is now defined as the first week of two consecutive weeks when the percent positive of **ALL** lab confirmed tests are less than 10%.

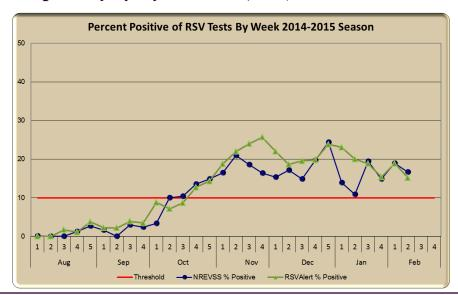
RSV Season Status: ON





**Note:** Includes rapid tests reported from reference Laboratories and the Georgia Public Health Laboratory; not all positive laboratory results for influenza are reported to Public Health.

## Respiratory Syncytial Virus (RSV) Surveillance Data



#### Flu News

Flu Scan: H7N9 strikes another in Guangdong; Avian flu in Taiwan, Nigeria; Seasonal flu vaccine & H7N9

CDC: Flu slowing but on track for a marathon season

Flu Scan: Parotitis in flu patients; Global flu update; H7N9 in China; Avian flu in Taiwan, Bulgaria