# Georgia Weekly Influenza Report

#### MMWR Week 12

#### Updated 4/3/2015

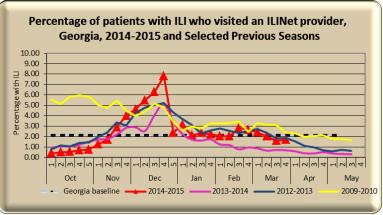
## Week 12 (Mar. 22 - Mar. 28, 2015) Synopsis

During week 12 there was local influenza activity in Georgia with minimal occurrences of sustained flu transmission.

- Outpatient Illness Surveillance (ILINet): The proportion of outpatient visits for ILI was 1.70%, which is below the Georgia baseline of 2.1%.
- **Geographic Spread of Influenza:** The geographic spread of influenza in Georgia was **LO-CAL** during week 12.
- Metro Area Hospitalizations: There were 10 hospitalizations due to influenza infection during week 12. There have been 1,286 hospitalizations due to influenza infection so far this
- Influenza Related Deaths: There were 0 confirmed influenza-associated death during week 12. There have been 28 confirmed influenza-associated deaths as of 4/3/2015.
- **Reported Influenza Outbreaks:** There were 0 influenza-associated outbreaks during week 12. There have been **34** influenza-related outbreaks so far this season.
- Viral Surveillance: Of the 340 Specimens tested and reported by the Georgia Public Health Laboratory (GPHL) and the National Respiratory and Enteric Virus Surveillance System (NREVSS) collaborating laboratories during week 12, 25 (7.35%) were positive for influenza.
- **RSV Viral Surveillance:** Of the **272** specimens tested and reported by the Georgia Public Health Laboratory (GPHL) and the National Respiratory and Enteric Virus Surveillance System (NREVSS) collaborating laboratories during week 12, the percent positive of **ALL** laboratory confirmed tests was **9.19**%.

#### **ILINet Provider Network Data**

Percentage of patients with ILI reported by ILINet providers (Volunteer providers who report percentage of patients with ILI seen by their practice or facility weekly. This week there are currently 25 ILINet providers reporting in Georgia.)



This Week: 1.70% of patients seen in ILINet Provider offices were diagnosed with ILI.

Note: The Georgia baseline is formulated by averaging ILI percentage during weeks of endemic activity determined by laboratory results for influenza.

# ILINet patient visits by age group

This graph displays the number of patients seen at sentinel provider offices and diagnosed with ILI in the past week. The data are stratified by age-group.

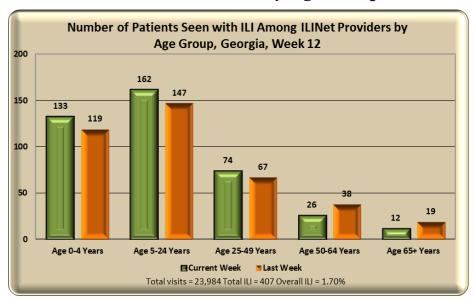
# ILI Activity Level Indicator - ILINet

(This graph uses the proportion of outpatient visits for ILI to measure the ILI severity in Georgia.) For a national view, visit <a href="http://cdc.gov/flu/weekly/">http://cdc.gov/flu/weekly/</a>)

# Council of State and Territorial Epidemiologists Report – Geographic Dispersion

(This graph reflects geographic dispersion and is not an indicator of influenza severity)

### ILINet Patient Visits By Age Group



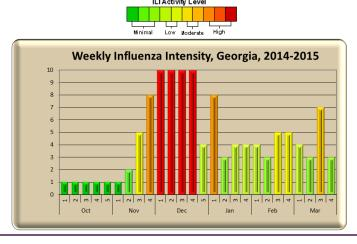
During week 12 those aged 0 to 24 years were most often seen with ILI symptoms by ILINet providers.

## **Georgia ILI Intensity Indicator**

ILI Activity Levels (1 - 10) correspond to the number of standard deviations away from the 3-year mean for the current week.

This week the intensity level is:

Minimal = 3



# Georgia ILI Geographic Dispersion

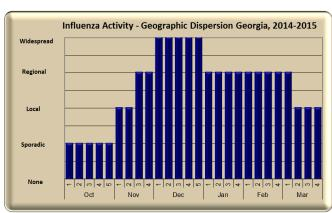
This Week's Flu Code is:

#### **LOCAL**

Local = Outbreaks of influenza

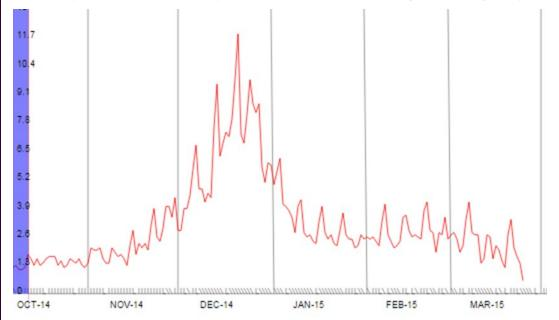
#### OR

Increases in ILI cases and recent laboratory-confirmed influenza in at least half the regions of the state with recent laboratory evidence of influenza in the state



Syndromic Surveillance Data Daily Influenza-like Illness Syndrome (percentage of ILI visits)

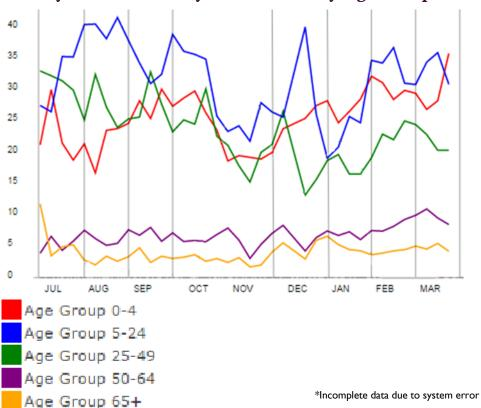
# Daily Percent of ILI Syndrome Visits to Georgia Emergency



During **week II\*** the daily percentage of patients seen for ILI in Georgia Emergency Departments reporting to our syndromic surveillance system decreased. Due to computer

# Syndromic Surveillance Data Weekly Influenza-like Illness Syndrome (percentage of ILI visits by Age Group)

### Weekly Percent of ILI Syndrome Visits by Age Group



<sup>\*</sup>Incomplete data due to system error

Influenza Hospitalizations in the eight county metro Atlanta area 2014-2015 (Emerging Infections Program data)

Influenza-Associated
Deaths 2014-2015
Statewide (Influenzaassociated deaths are a notifiable condition in Georgia)

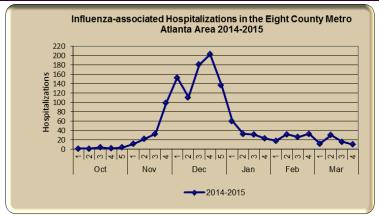
Influenza-Associated hospitalizations in the eightcounty metro Atlanta area (Emerging Infections Program data)

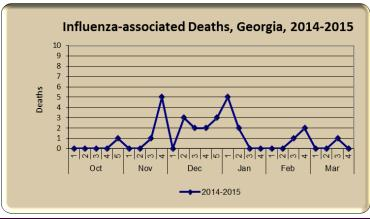
Influenza-Associated deaths reported to Public Health

# Georgia Influenza-Associated Hospitalizations and Deaths

	Number of Hospitaliza- tions (8– County Metro-Area Only)	Hospitalization Rate (Cases/100,000 people)
0 - 4	99 (7.7%)	36.74
5 -17	119 (9.3%)	16.69
18 - 49	226 (17.6%)	12.43
50 - 64	199 (15.5%)	28.69
65+	643 (50.0%)	173.62
Total	I,286 (For confirmation, these data are delayed)	34.26
Age Group	Number of Deaths	
0 - 4	1	

Age Group	Number of Deaths	
0 - 4	1	
5 -17	0	
18 - 49	5	
50 - 64	3	
65+	19	
Total	28 (death data includes all confirmed influenza -associated deaths, 9/29/2014-4/3/2015)	





Phone: 404-463-4625 Fax: 404-657-7517 E-mail: Audrey.Kunkes@dph.ga.gov

GA DPH on the web! http://dph.georgia.gov/

# Georgia threshold of RSV season on-

set and end

RSV season onset is defined as the first week of two (2) consecutive weeks when the percent positive of **ALL** lab confirmed tests are greater than or equal to 10%. The end of RSV season is now defined as the first week of two consecutive weeks when the percent positive of **ALL** lab confirmed tests are less than 10%.

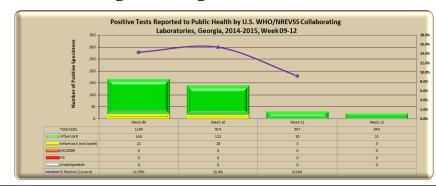
RSV Season Status: ON

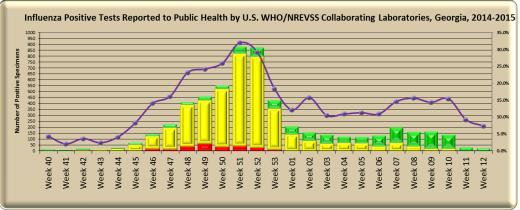


#### We Protect Lives.

### Georgia Virologic Surveillance Data

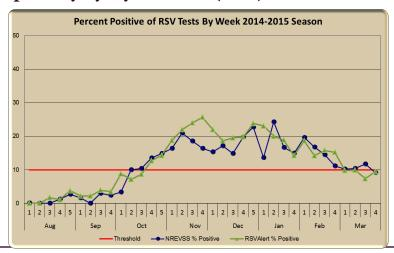
Week 12





**Note:** Includes rapid tests reported from reference Laboratories and the Georgia Public Health Laboratory; not all positive laboratory results for influenza are reported to Public Health.

## Respiratory Syncytial Virus (RSV) Surveillance Data



#### Flu News

Flu Scan: More H5N2 in Minnesota; Intercontinental H5N8 viruses; US flu season persists

As Flu continues to ebb, CDC probes reports of rashes

News Scan: Saudi MERS cases; Adjuvanted anthrax vaccine; TB drug availability; Global flu situation