# Georgia Weekly Influenza Report

2 Peachtree St. N.W. Atlanta, GA 30303

Phone: 404-463-4625 Fax: 404-657-7517 E-mail: Audrey.Kunkes@dph.ga.gov

GA DPH on the web! http://dph.georgia.gov/

#### MMWR Week 47

Updated 12/2/2016

Week 47 (November 20 — November 26, 2016) Synopsis

During week 47 there was moderate influenza-like illness activity in Georgia with local occurrences of sustained flu transmission.

- Outpatient Illness Surveillance (ILINet): The proportion of outpatient visits for ILI was 3.13%, which is above the Georgia baseline of 2.1%.
- **Geographic Spread of Influenza:** The geographic spread of influenza in Georgia was **LOCAL** during week 47.
- Metro Area Hospitalizations: There was I hospitalization due to influenza infection during week 47. There have been 18 hospitalizations due to influenza so far this season.
- **Influenza Related Deaths:** There were 0 confirmed deaths due to influenza.
- **Viral Surveillance:** Of the **224** specimens tested by Georgia clinical laboratories reporting to the National Respiratory and Enteric Virus Surveillance System (NREVSS) during week 47, **6** (**2.68%**) were positive for influenza. Public Health Laboratories tested 5 specimens during week 47, 0 were positive for influenza.
- **Reported Influenza Outbreaks:** There were 0 outbreaks reported to public health during week 47.
- **RSV Viral Surveillance:** Of the **307** specimens tested and reported by the Georgia Public Health Laboratory (GPHL) and the National Respiratory and Enteric Virus Surveillance System (NREVSS) collaborating laboratories during week 47, the percent positive of **ALL** laboratory tests was 29.64%.

#### Flu News

**Health Map Vaccine Finder** 

Flu Scan: Avian flu in Nigeria, Japan; Novel antiviral study

H5N8 avian flu outbreak expands to Egypt

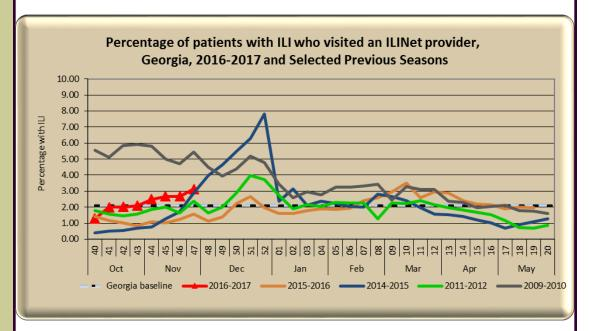


# Percentage of patients with ILI reported by ILINet providers (Volunteer providers who report percentage of patients with ILI seen by their practice or facility weekly. This week there are currently 52 ILINet providers reporting in Georgia.)

## ILINet patient visits by age group

This graph displays the number of patients seen at sentinel provider offices and diagnosed with ILI in the past week. The data are stratified by age-group.

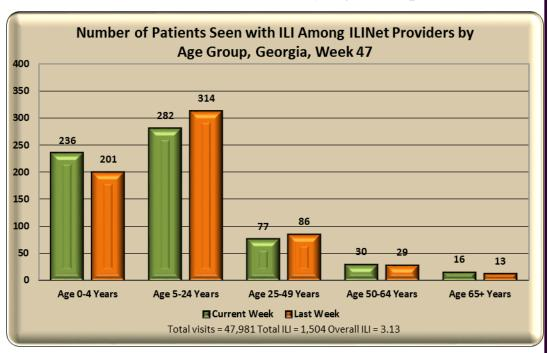
#### **ILINet Provider Network Data**



This Week: 3.13% of patients seen in ILINet Provider offices were seen with ILI.

Note: The Georgia baseline is formulated by averaging ILI percentage during weeks of endemic activity determined by laboratory results for influenza.

#### ILINet Patient Visits By Age Group



During week 47 those under 24 years of age were most often seen with ILI symptoms by ILINet providers.

### ILI Activity Level Indicator - ILINet

(This graph uses the proportion of outpatient visits for ILI to measure the ILI severity in Georgia.) For a national view, visit <a href="http://cdc.gov/flu/weekly/">http://cdc.gov/flu/weekly/</a>)

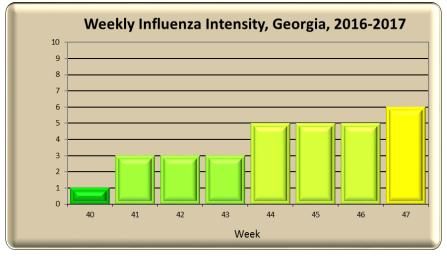
#### Council of State and Territorial Epidemiologists Report – Geographic Dispersion

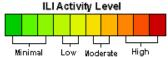
(This graph reflects geographic dispersion and is not an indicator of influenza severity)

#### Georgia ILI Intensity Indicator

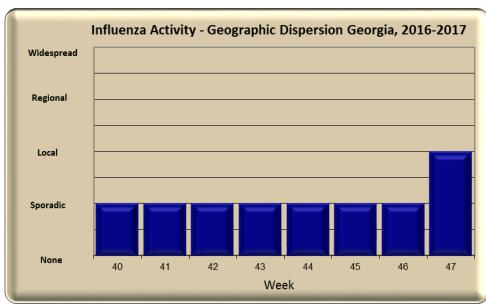
ILI Activity Levels (1 - 10) correspond to the number of standard deviations away from the 3-year mean for the current week.

This week the intensity level is: **Moderate = 6** 





#### Georgia ILI Geographic Dispersion



This Week's Flu Code is:

#### **LOCAL**

Increased ILI in 1 region; ILI activity in other regions is not increased

And recent (within the past 3 weeks) lab evidence of influenza in region with increased ILI

OR

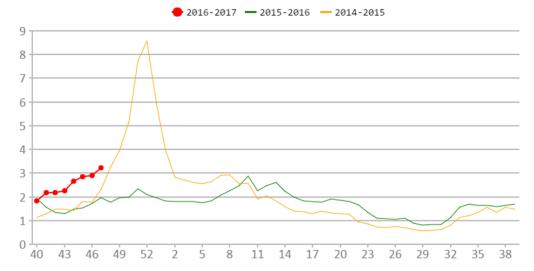
2 or more institutional outbreaks (ILI or lab confirmed) in 1 region; ILI activity in other regions is not increased **And** recent (within the past 3 weeks) lab evidence of influenza in region with the outbreaks; virus activity is no greater than sporadic in other regions

Syndromic Surveillance Data Daily Influenza-like Illness Syndrome (percentage of ILI visits)

#### Syndromic Surveillance Data Weekly Influenza-like Illness Syndrome (percentage of ILI visits by Age Group)

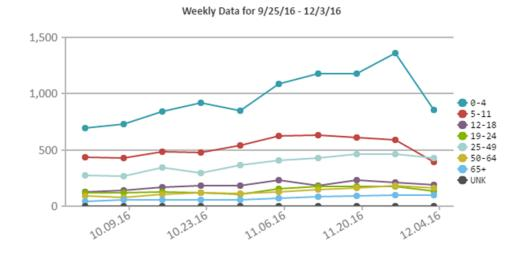
# Percent of ILI Visits to Georgia Emergency Departments by MMWR Week

Percent of ILI visits for ALL STRATA by MMWR Week



During week 47 the weekly percentage of patients seen for ILI in Georgia Emergency Departments reporting to our syndromic surveillance system increased to 3.22% (from 2.85% during week 46).

#### Number of Patient Visits with ILI Syndrome by Age Group

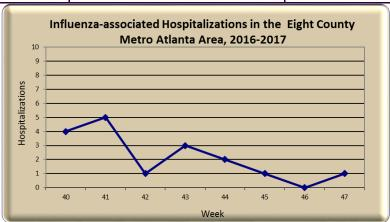


Influenza Hospitalizations in the eight county metro Atlanta area 2016-2017 (Emerging Infections Program data)

# Influenza-Associated Deaths 2016-2017 Statewide (Influenzaassociated deaths are a notifiable condition in Georgia)

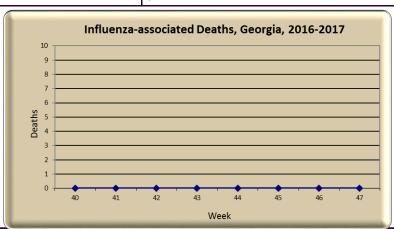
#### Georgia Influenza-Associated Hospitalizations

Age Group	Number of Hospitalizations (8– County Metro-Area Only)	Hospitalization Rate (Cases/100,000 people)
0 - 4	0	0
5 - 17	1	0.14
18 - 49	3	0.14
50 - 64	7	0.96
65+	7	1.70
Unknown	0	N/A
Total	18	0.45



#### Georgia Influenza-Associated Deaths

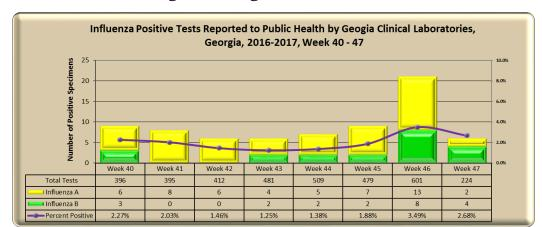
Age Group	Number of Deaths
0 - 4	0
5 -17	0
18 - 51	0
51 - 64	0
65+	0
Total	0



We Protect Lives.

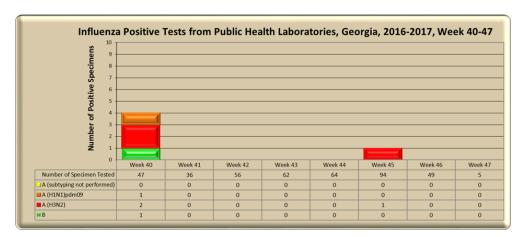
#### Georgia Virologic Surveillance Data

Week 47



During week 47 Georgia clinical laboratories reporting to NREVSS tested 224 specimens for influenza, 6 (2.68%) were positive. Both influenza A and B were identified.

Note: No subtyping information will be released from clinical laboratories



Public Health Laboratories tested 5 specimens for influenza during week 47, none were positive.

## Georgia threshold of RSV season on-

**GEORGIA** 

DEPARTMENT OF PUBLIC HEALTH

set and end
RSV season onset is
defined as the first
week of two (2) consecutive weeks when the
percent positive of ALL
lab confirmed tests are
greater than or equal to
10%. The end of RSV
season is now defined
as the first week of two
consecutive weeks
when the percent positive of ALL lab confirmed tests are less

than 10%. **RSV Season Sta-**

tus: ON

#### Respiratory Syncytial Virus (RSV) Surveillance Data

