# Georgia Weekly Influenza Report

2 Peachtree St. N.W. Atlanta, GA 30303

Phone: 404-463-4625 Fax: 404-657-7517 E-mail: Audrey.Kunkes@dph.ga.gov

GA DPH on the web! http://dph.georgia.gov/

#### MMWR Week 52

Updated 1/6/2017

Week 52 (December 25 — December 31, 2016) Synopsis

During week 52 there was high influenza-like illness activity in Georgia with regional occurrences of sustained flu transmission.

- Outpatient Illness Surveillance (ILINet): The proportion of outpatient visits for ILI was 4.61%, which is above the Georgia baseline of 2.1%.
- **Geographic Spread of Influenza:** The geographic spread of influenza in Georgia was **REGIONAL** during week 52.
- Metro Area Hospitalizations: There were 30 hospitalizations due to influenza infection during week 52. There have been 108 hospitalizations due to influenza so far this season.
- **Influenza Related Deaths:** There were 0 confirmed deaths due to influenza. There has been 1 confirmed influenza-associated death so far this season.
- Viral Surveillance: Of the 607 specimens tested by Georgia clinical laboratories reporting to the National Respiratory and Enteric Virus Surveillance System (NREVSS) during week 52, 76 (12.52%) were positive for influenza. Public Health Laboratories tested 11 specimens during week 52, 0 were positive for influenza.
- **Reported Influenza Outbreaks:** There were 0 outbreaks reported to public health during week 52.
- **RSV Viral Surveillance:** Of the **500** specimens tested and reported by the Georgia Public Health Laboratory (GPHL) and the National Respiratory and Enteric Virus Surveillance System (NREVSS) collaborating laboratories during week 52, the percent positive of **ALL** laboratory tests was 33.20%.

#### Flu News

**Health Map Vaccine Finder** 

Flu Scan: Czech Republic avian flu outbreaks; Flu costs for vets

Avian Influenza A (H7N2) in Cats in Animal Shelters in NY; One Human Infection

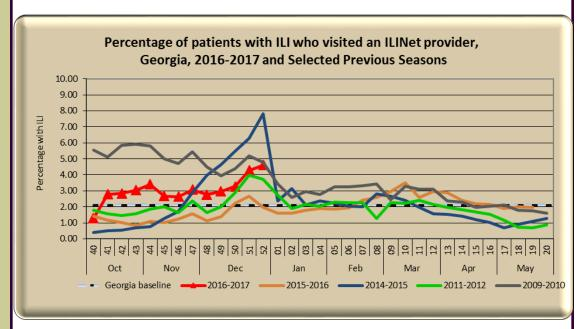


# Percentage of patients with ILI reported by ILINet providers (Volunteer providers who report percentage of patients with ILI seen by their practice or facility weekly. This week there are currently 50 ILINet providers reporting in Georgia.)

# ILINet patient visits by age group

This graph displays the number of patients seen at sentinel provider offices and diagnosed with ILI in the past week. The data are stratified by age-group.

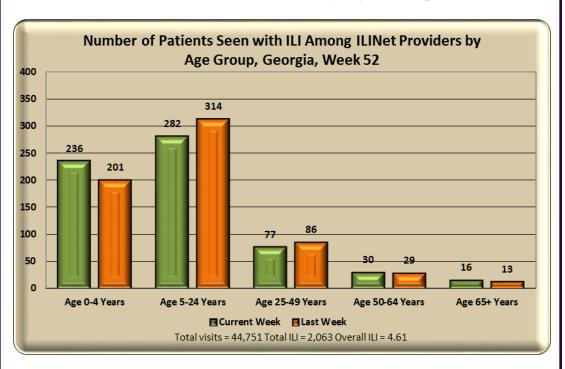
#### **ILINet Provider Network Data**



This Week: 4.61% of patients seen in ILINet Provider offices were seen with ILI.

Note: The Georgia baseline is formulated by averaging ILI percentage during weeks of endemic activity determined by laboratory results for influenza.

### ILINet Patient Visits By Age Group



During **week** those under 24 years of age were most often seen with ILI symptoms by ILINet providers.

# ILI Activity Level Indicator - ILINet

(This graph uses the proportion of outpatient visits for ILI to measure the ILI severity in Georgia.) For a national view, visit <a href="http://cdc.gov/flu/weekly/">http://cdc.gov/flu/weekly/</a>)

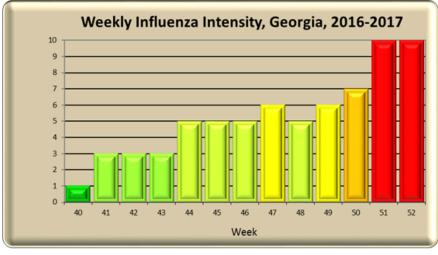
#### Council of State and Territorial Epidemiologists Report – Geographic Dispersion

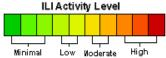
(This graph reflects geographic dispersion and is not an indicator of influenza severity)

# Georgia ILI Intensity Indicator

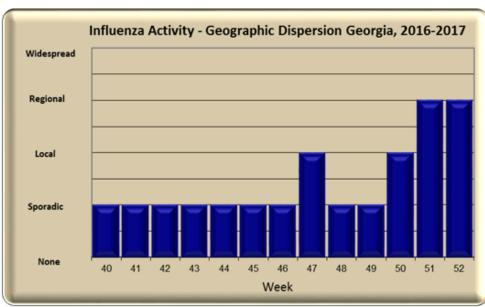
ILI Activity Levels (I - I0) correspond to the number of standard deviations away from the 3-year mean for the current week.

This week the intensity level is: **High = 10** 





# Georgia ILI Geographic Dispersion



This Week's Flu Code is:

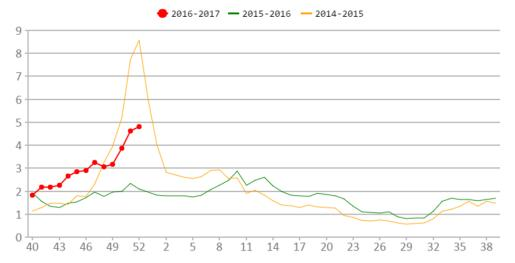
#### **REGIONAL**

Outbreaks of influenza OR Increases in ILI cases and recent laboratory-confirmed influenza cases in at least two but less than half the regions of the state with recent laboratory evidence of influenza in those regions in region with the outbreaks; virus activity is no greater than sporadic in other regions

Syndromic Surveillance Data Daily Influenza-like Illness Syndrome (percentage of ILI visits)

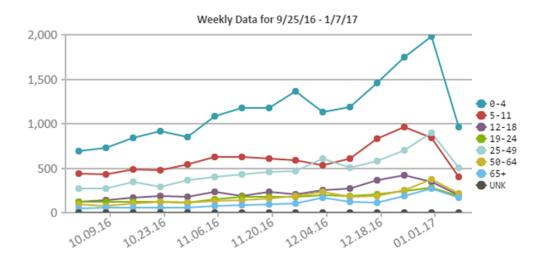
# Percent of ILI Visits to Georgia Emergency Departments by MMWR Week

Percent of ILI visits for ALL STRATA by MMWR Week



During **week 52** the weekly percentage of patients seen for ILI in Georgia Emergency Departments reporting to our syndromic surveillance system increased to 4.82% (from 4.63% during week 51).

## Number of Patient Visits with ILI Syndrome by Age Group



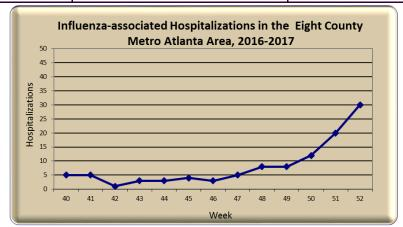
Syndromic Surveillance Data Weekly Influenza-like Illness Syndrome (percentage of ILI visits by Age Group)

Influenza Hospitalizations in the eight county metro Atlanta area 2016-2017 (Emerging Infections Program data)

# Influenza-Associated Deaths 2016-2017 Statewide (Influenzaassociated deaths are a notifiable condition in Georgia)

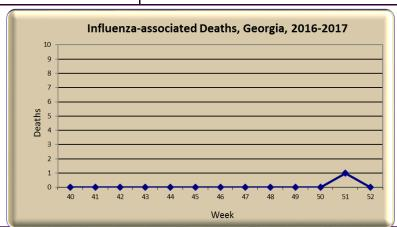
# Georgia Influenza-Associated Hospitalizations

Age Group	Number of Hospitalizations (8– County Metro-Area Only)	Hospitalization Rate (Cases/100,000 people)
0 - 4	14	5.21
5 - 17	13	1.78
18 - 49	19	1.03
50 - 64	23	3.15
65+	39	9.48
Unknown	0	N/A
Total	108	2.71



# Georgia Influenza-Associated Deaths

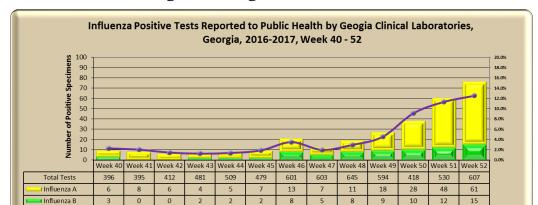
Age Group	Number of Deaths
0 - 4	0
5 -17	0
18 - 51	0
51 - 64	0
65+	I
Total	0



We Protect Lives.

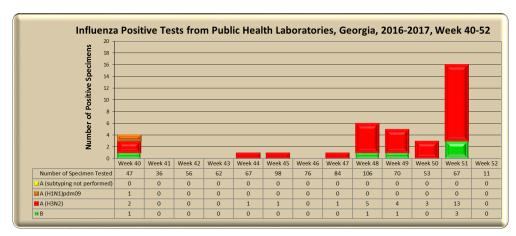
## Georgia Virologic Surveillance Data

Week 52



During week 52 Georgia clinical laboratories reporting to NREVSS tested 607 specimens for influenza, 76 (12.52%) were positive. Both influenza A and B were identified.

Note: No subtyping information will be released from clinical laboratories



Public Health Laboratories tested 11 specimens for influenza during week 52, 0 were positive for influenza.

## Georgia threshold of RSV season on-

**GEORGIA** 

**DEPARTMENT OF** 

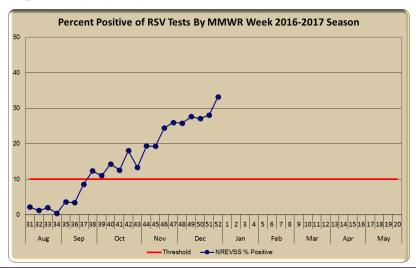
**PUBLIC HEALTH** 

RSV season onset is defined as the first week of two (2) consecutive weeks when the percent positive of ALL lab confirmed tests are greater than or equal to 10%. The end of RSV season is now defined as the first week of two consecutive weeks when the percent positive of ALL lab confirmed tests are less than 10%.

**RSV Season Sta-**

tus: ON

# Respiratory Syncytial Virus (RSV) Surveillance Data



set and end